

INTRA - EXTRA EU TRADE STATISTICS (SUMMARISED DATA)

JANUARY 2016

Issued by the STATISTICAL SERVICE OF CYPRUS

Foreign Trade Statistics •

Series III

Report No. 141

ISSN: 1450-1864 © Copyright: 2016 Republic of Cyprus Quotations are permitted on the condition that the source is stated.

PREFACE

This report is issued on a monthly basis and aims at providing a general view of the external trade of Cyprus and its partner countries for January 2016. It is divided into three parts. Part A pertains to total trade statistics under the general trade system, Part B to Extra-EU trade statistics under the special trade system and Part C to Intra-EU trade statistics. All values shown in the tables of this report are in Euros.

The statistics of trade with non-EU countries (Extra-EU trade) are compiled mainly from 'THESEAS' system, the computerized system of Customs Authorities for imports and the customs exports computerized system. The statistics of trade with EU countries (Intra-EU trade) are compiled mainly via the Intrastat system and the data collected via the VAT returns.

This report was prepared by Ms. I. Leontiou, Statistics Officer under the guidance of Mr. S. Vikis, Statistics Officer A'.

The valuable cooperation of the Department of Customs and Excise and the Tax Department is acknowledged.

George Chr. Georgiou Director Statistical Service

| CONTENTS | PAGE |
|---|-------|
| PREFACE | 3 |
| TABLE OF CONTENTS | 5 |
| INTRODUCTION | 7-9 |
| PART A: TOTAL TRADE STATISTICS | |
| Table 1: Foreign Trade of Cyprus, 2015 and January 2016 | 13 |
| Table 2: Trade by area and month, 2015 and January 2016 | 14-17 |
| Table 3: Trade by country, January 2016 | 18-23 |
| Table 4: Trade by country, January 2016 and 2015 | 24-33 |
| Table 5: Trade classified by H.S Commodity Section, January 2016 and 2015 | 34-35 |
| Table 6: Imports/Arrivals by economic destination, January 2016 and 2015 | 36 |
| Table 7: Imports/Arrivals destined for home use by economic destination, | |
| January 2016 and 2015 | 37 |
| Table 8: Exports/Dispatches of domestically produced goods, excluding stores and provisions, by | |
| broad economic sector, January 2016 and 2015 | 38-41 |
| PART B: EXTRA-EU TRADE STATISTICS | |
| Table 1: Extra-EU trade by country, January 2016 | 45-49 |
| Table 2: Extra-EU trade classified by H.S Commodity Section, January 2016 | 50 |
| PART C: INTRA-EU TRADE STATISTICS | |
| Table 1: Summary of trade with EU countries, 2015 and January 2016 | 53-56 |
| Table 2: Intra-EU trade by country, January 2016 | 57 |
| Table 3: Intra-EU trade classified by H.S Commodity Section, January 2016 | 58 |
| APPENDIX | |
| DEFINITIONS OF TERMS USED | 61-63 |

INTRODUCTION

DEVELOPMENTS IN EXTERNAL TRADE FOR JANUARY 2016

Total imports/arrivals (covering total imports from third countries and arrivals from E.U countries) in January 2016 amounted to €335,4mn as compared to €388,6mn in January 2015. **Total exports/dispatches** (covering total exports to third countries and dispatches to other Member States) in January 2016 were €111,2mn compared to €260,3mn in January 2015. As a result of the above developments the trade deficit was €224,2mn in January 2016 compared to €128,3mn in the corresponding month of 2015.

Total imports/arrivals

Imported goods were €335,4mn in January 2016 and €388,6mn in January 2015.

a. Total imports/arrivals by H.S Section

Section V 'Mineral products ' lead the list with 64,7mn followed by Section VI 'Products of the chemical or allied industries' with 64,2mn, Section IV 'Prepared foodstuffs, beverages, spirits and vinegar, tobacco and manufactured tobacco substitutes' with 641,1mn, Section XVI 'Machinery, electrical equipment and parts' with 640,4mn, Section XVII 'Vehicles, aircraft, vessels and associated transport equipment' with 631,8mn, Section XI 'Textiles and textile articles' with 618,8mn, Section VII 'Plastics and articles thereof, etc.' with 613,1mn and finally Section XV 'Base metal and articles thereof' with 613,0mn.

Total imports/arrivals by economic destination

- Consumer goods valued at €129,7mn or 38,7% in January 2016 and €122,9mn or 31,6% in the respective month of 2015.
- Intermediate inputs valued at €81,9mn or 24,4% in January 2016 as against €95,8mn or 24,7% in January 2015. The manufacturing sector absorbed €51,8mn in January 2016 as compared with €62,0mn in January 2015. Raw materials for the construction sector were €10,7mn in January 2016 and €13,8mn in January 2015.
- Fuels and lubricants, including crude petroleum oil, valued at €64,4mn in January 2016 and €119,9mn in the corresponding month of 2015.
- Transport equipment with their parts accounted for €36,8mn in January 2016 as compared with €26,7mn in January 2015.
- Capital goods valued at €21,6mn in January 2016 and €22,7mn in January 2015. The manufacturing sector was €4,1mn in January 2016 as against €3,9mn in January 2015. Capital goods for the construction and mining sectors valued at €1,9mn in January 2016 and €2,5mn in January 2015. The transport, storage and communication sector valued at €3,8mn in the January 2016 and €3,1mn in January 2015. Capital goods for agriculture accounted for €0,9mn in January 2016 and €0,9mn in the corresponding month of 2015.

b. Total imports/arrivals by area

- The European Union continued to be the main source of supply of goods to Cyprus in January 2016, with a share of €246,1mn of total imports/arrivals. Major suppliers within the Union were Greece with €82,3mn, Germany with €28,6mn, the United Kingdom with €26,5mn, Italy with €22,9mn, Belgium with €18,3mn, France with €16,7mn, Spain with €16,2mn and the Netherlands with €13,9mn.

- Imports from all other European countries totaled €14,7mn in January 2016 with Norway and Ukraine €3,5mn, Switzerland with €3,3mn and Turkey with €2,6mn.
- Imports from the rest of the world in January 2016 amounted to ϵ 74,6mn with China(People's Republic of) ϵ 17,1mn, Israel with ϵ 9,5mn, Lybia with ϵ 4,5mn, India with ϵ 4,4mn, Japan with ϵ 3,8mn, Cuba with ϵ 3,7mn, the United States with ϵ 3,1 and Viet-Nam with ϵ 2,7mn.

- Total imports/arrivals destined for home use

Imported goods destined for home use were €294,0mn in January 2016 and €326,3mn in January 2015.

a. Imports/arrivals destined for home use by economic destination

- Consumer goods valued at €114,9mn or 39,1% and €116,9mn or 35,8% in January 2016 and January 2015, accordingly.
- Intermediate inputs valued at €78,1mn or 26,6% in January 2016 as against €92,4mn or 28,3% in January 2015. The manufacturing sector absorbed €48,6mn in January 2016 and €59,4mn in January 2015.
- Fuels and lubricants, including crude petroleum oil, valued at €49,5mn in January 2016 and €68,3mn in the corresponding month of 2015.
- Transport equipment with their parts accounted for €30,9mn in January 2016 as compared with €27,6mn in January 2015.
- Capital goods valued at €19,7mn in January 2016 and €20,4mn in January 2015. The manufacturing sector was €3,7mn in January 2016 as against €3,7mn in January 2015. Capital goods for the construction and mining sectors valued at €1,6mn in January 2016 and €2,2mn in January 2015. The transport, storage and communication sector absorbed €3,5mn in January 2016 as against €2,9mn in January 2015. Capital goods for agriculture accounted for €0,9mn in January 2016 and €0,9mn the respective month of 2015.

Total exports/dispatches

Total exports/dispatches, including stores and provisions, accounted for €111,2mn in January 2016 as compared with €260,3mn in January 2015.

a. Total exports/dispatches, including stores and provisions, by H.S Section

Section V 'Mineral products' lead the list with $\ensuremath{\epsilon}26,4\text{mn}$ followed by Section VI 'Products of the chemical or allied industries' with $\ensuremath{\epsilon}26,2\text{mn}$, Section XVI 'Machinery electrical equipment and parts' with $\ensuremath{\epsilon}16,8\text{mn}$, Section I 'Live animals, animal products' with $\ensuremath{\epsilon}12,5\text{mn}$, Section IV 'Prepared foodstuffs, beverages, spirits and vinegar, tobacco and manufactured tobacco substitutes' with $\ensuremath{\epsilon}7,3\text{mn}$, Section II 'Vegetable products' with $\ensuremath{\epsilon}5,0\text{mn}$, Section XVII 'Vehicles, aircraft, vessels and associated transport equipment' with $\ensuremath{\epsilon}3,7\text{mn}$ and Section XV 'Base metal and articles of base metal' with $\ensuremath{\epsilon}3,2\text{mn}$.

b. Total exports/dispatches of domestically produced goods, excluding stores and provisions, by category

- Industrial products of domestic produce exported during January 2016 valued at €53,2mn and €56,6mn in January 2015.

- Exports/dispatches of raw agricultural products valued at €7,3mn or 11,9% in January 2016 and €5,8mn or 9,2% in the corresponding month of 2015.
- Mineral exports valued at €0,4mn or 0,7% in January 2016 and €0,5mn or 0,9% in January 2015.

c. Total exports/dispatches by area

- Dispatches to the European Union accounted for €50,6mn in January 2016 of the total exports/dispatches. Dispatches to Greece for €18,5mn, to the United Kingdom for €9,4mn, to Slovakia for €4,4mn, to Czech Republic for €3,3mn, to Germany for €2,6mn, to Romania for €1,4mn, to France and Austria for €1,2mn and to Sweden for 1,1mn.
- Exports to Near and Middle Eastern countries occupied the second place in importance with €16,7mn for January 2016.
- Exports to the Asian countries in January 2016 amounted to €9,1mn.
- Exports to all other European countries in January 2016 followed in importance with €5,2mn.
- Exports to countries and territories not specified in January 2016 amounted to €0,6mn and stores and provisions in January 2016 valued at €10,8mn.

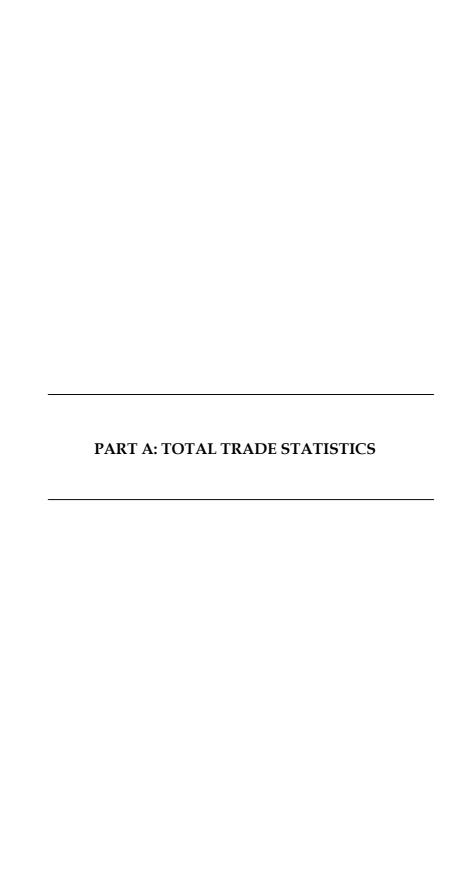


Table 1: Foreign Trade of Cyprus, 2015 - 2015 and January - January 2016

€000's

| | Imports / Arrivals | | Exports / Dispatch | ies | Stores | and provisions | | | |
|-----------|--------------------|----------|--------------------|---------|----------|----------------|--------|----------|------------------|
| | (c.i.f.) | | (f.o.b.) | | (f.o.b.) | | | Trade | Ratio of exports |
| Period | Total | Domestic | Foreign | Total | Domestic | Foreign | Total | Balance | to imports (%) |
| 2015 | | | | | | | | | |
| January | 388.600 | 63.634 | 196.586 | 260.219 | 571 | 10.088 | 10.658 | -128.381 | 66,96 |
| February | 345.594 | 69.814 | 35.739 | 105.553 | 396 | 8.346 | 8.742 | -240.041 | 30,54 |
| March | 429.848 | 65.526 | 94.346 | 159.872 | 627 | 15.553 | 16.181 | -269.976 | 37,19 |
| April | 484.317 | 78.855 | 72.386 | 151.241 | 810 | 20.482 | 21.292 | -333.076 | 31,23 |
| May | 434.378 | 118.503 | 64.384 | 182.887 | 678 | 22.313 | 22.991 | -251.491 | 42,10 |
| June | 464.560 | 65.996 | 77.785 | 143.782 | 876 | 22.487 | 23.363 | -320.778 | 30,95 |
| July | 460.380 | 69.081 | 61.707 | 130.788 | 689 | 21.719 | 22.408 | -329.592 | 28,41 |
| August | 404.352 | 50.735 | 52.599 | 103.334 | 941 | 20.691 | 21.632 | -301.018 | 25,56 |
| September | 428.207 | 50.772 | 60.676 | 111.447 | 896 | 18.983 | 19.880 | -316.760 | 26,03 |
| October | 427.918 | 61.605 | 59.975 | 121.580 | 1.678 | 18.384 | 20.063 | -306.338 | 28,41 |
| November | 401.306 | 73.749 | 62.003 | 135.752 | 851 | 13.482 | 14.334 | -265.554 | 33,83 |
| December | 442.270 | 64.124 | 65.730 | 129.854 | 464 | 9.311 | 9.776 | -312.416 | 29,36 |
| 2016 | | | | | | | | | |
| January | 335.400 | 61.509 | 49.694 | 111.203 | 434 | 10.392 | 10.826 | -224.197 | 33,16 |

Notes

^{1.} Because of rounding there may be slight discrepancies between the totals shown and the sum of constituent items,

^{2.} Data on exports/dispatches include stores and provisions,

^{3.} Total Exports/Dispatches for January 2015 include the transfer of economic ownership of mobile transport equipment with total value of 158,6 mn euro.

^{4.} Total Imports/Arrivals for April 2015 include the transfer of economic ownership of mobile transport equipment with total value of 43,3 mn euro.

^{5.} Data for the year 2015 were revised.

Table 2: Trade by area and by month, 2015 and 2016

IMPORTS / ARRIVALS

| Period | EUROPEAN UNION | OTHER EUROPEAN COUNTRIES/TE RRITORIES | NORTH AFRICA | OTHER AFRICAN COUNTRIES | NORTH AMERICA | CENTRAL AMERICA AND CARIBBEAN | SOUTH AMERICA |
|-----------|-------------------|--|-----------------|-------------------------------|------------------|--|------------------|
| | | | | €000's | | | |
|)15 | | | | | | | |
| January | 285.500 | 26.613 | 1.544 | 979 | 4.805 | 2.565 | 5.496 |
| February | 256.459 | 26.844 | 1.245 | 654 | 2.204 | 3.299 | 1.601 |
| March | 306.901 | 25.537 | 1.799 | 515 | 4.580 | 3.730 | 5.840 |
| April | 345.762 | 23.346 | 2.092 | 1.137 | 7.008 | 2.271 | 1.927 |
| May | 281.293 | 52.860 | 1.621 | 973 | 3.935 | 5.032 | 6.979 |
| June | 343.784 | 24.860 | 1.854 | 1.131 | 4.128 | 2.813 | 6.905 |
| July | 346.495 | 11.828 | 2.141 | 1.076 | 4.309 | 8.735 | 1.730 |
| August | 284.948 | 23.624 | 1.655 | 977 | 3.766 | 16.525 | 9.927 |
| September | 300.610 | 16.279 | 2.806 | 1.036 | 4.464 | 3.837 | 1.711 |
| October | 314.745 | 25.405 | 3.894 | 1.028 | 4.151 | 1.325 | 7.503 |
| November | 292.200 | 25.862 | 1.269 | 1.061 | 3.521 | 3.832 | 5.509 |
| December | 334.081 | 21.623 | 1.636 | 719 | 4.045 | 7.202 | 3.431 |
|)16 | | | | | | | |
| January | 246.116 | 14.705 | 6.515 | 1.050 | 3.441 | 4.216 | 1.603 |

¹ Care should be taken when comparing data for May 2004 onwards with pre-May 2004 data due to methodological changes resulting from the accession of Cyprus to the EU.

Table 2: Trade by area and by month, 2015 and 2016 - continued

IMPORTS / ARRIVALS

| Period | NEAR AND MIDDLE EASTERN COUNTRIES | OTHER ASIAN COUNTRIES | AUSTRALIA AND NEW ZEALAND | OTHER COUNTRIES OF OCEANIA AND POLAR REGIONS | COUNTRIES NOT SPECIFIED | TOTAL |
|-----------|--|-----------------------------|---------------------------------|---|-------------------------------|---------|
| | | | €00 | 0's | | |
| 015 | | | | | | |
| January | 21.408 | 38.820 | 372 | - | 498 | 388.600 |
| February | 23.345 | 29.084 | 333 | - | 527 | 345.594 |
| March | 30.919 | 47.899 | 1.122 | - | 1.006 | 429.848 |
| April | 31.736 | 42.327 | 2.218 | 23.750 | 742 | 484.317 |
| May | 34.110 | 43.292 | 1.156 | 2.599 | 526 | 434.378 |
| June | 34.372 | 42.833 | 1.309 | - | 570 | 464.560 |
| July | 37.962 | 43.806 | 1.493 | - | 804 | 460.380 |
| August | 24.851 | 35.788 | 1.669 | - | 621 | 404.352 |
| September | 33.485 | 45.497 | 600 | - | 17.880 | 428.207 |
| October | 29.796 | 38.516 | 924 | - | 634 | 427.918 |
| November | 24.843 | 41.725 | 468 | - | 1.014 | 401.306 |
| December | 18.418 | 49.421 | 513 | - | 1.180 | 442.270 |
| 016 | | | | | | |
| January | 12.995 | 37.082 | 576 | - | 7.102 | 335.400 |

¹ Care should be taken when comparing data for May 2004 onwards with pre-May 2004 data due to methodological changes resulting from the accession of Cyprus to the EU.

Table 2: Trade by area and by month, 2015 and 2016 - continued

EXPORTS / DISPATCHES

| Period | EUROPEAN UNION | OTHER EUROPEAN COUNTRIES/TE RRITORIES | NORTH AFRICA | OTHER AFRICAN COUNTRIES | NORTH AMERICA | CENTRAL AMERICA AND CARIBBEAN | SOUTH AMERICA |
|-----------|-------------------|--|-----------------|-------------------------------|------------------|--|------------------|
| | | | | €000's | | | |
| 115 | | | | | | | |
| 015 | | | | | | | |
| January | 210.595 | 4.510 | 4.534 | 1.424 | 645 | 1.213 | 486 |
| February | 53.612 | 5.591 | 2.119 | 3.644 | 1.512 | 571 | 469 |
| March | 53.167 | 3.992 | 4.566 | 3.306 | 1.585 | 283 | 9 |
| April | 48.091 | 7.054 | 19.434 | 2.912 | 7.670 | 1.227 | 161 |
| May | 54.447 | 5.357 | 38.434 | 4.383 | 2.732 | 165 | 37 |
| June | 65.169 | 5.508 | 4.751 | 7.536 | 1.906 | 409 | 109 |
| July | 52.733 | 5.032 | 2.317 | 4.287 | 3.297 | 2.208 | 145 |
| August | 35.892 | 3.261 | 8.639 | 4.083 | 2.008 | 149 | 221 |
| September | 45.188 | 4.730 | 2.255 | 4.776 | 5.065 | 515 | 207 |
| October | 42.335 | 4.847 | 4.295 | 3.885 | 1.668 | 2.039 | 98 |
| November | 51.450 | 4.946 | 4.053 | 3.316 | 2.884 | 107 | 316 |
| December | 55.223 | 5.409 | 11.889 | 3.822 | 1.736 | 201 | 84 |
| 016 | | | | | | | |
| January | 50.626 | 5.204 | 7.909 | 2.195 | 900 | 860 | 86 |

¹ Care should be taken when comparing data for May 2004 onwards with pre-May 2004 data due to methodological changes resulting from the accession of Cyprus to the EU.

Table 2: Trade by area and by month, 2015 and 2016 - continued

EXPORTS / DISPATCHES

| Period | NEAR AND MIDDLE EASTERN COUNTRIES | OTHER ASIAN COUNTRIES | AUSTRALIA AND NEW ZEALAND | OTHER COUNTRIES OF OCEANIA AND POLAR REGIONS | COUNTRIES NOT SPECIFIED/STORES AND PROVISIONS/ HIGH SEAS | TOTAL |
|-----------|--|-----------------------------|---------------------------------|---|--|---------|
| | | | €00 | 0's | | |
| 015 | | | | | | |
| January | 15.182 | 9.110 | 1.491 | 9 | 11.019 | 260.219 |
| February | 17.786 | 10.195 | 944 | - | 9.111 | 105.553 |
| March | 60.688 | 13.681 | 1.464 | 47 | 17.084 | 159.872 |
| April | 26.261 | 15.127 | 869 | 39 | 22.396 | 151.241 |
| May | 36.286 | 13.859 | 1.417 | 46 | 25.725 | 182.887 |
| June | 21.270 | 11.932 | 1.319 | - | 23.873 | 143.782 |
| July | 24.879 | 11.975 | 1.154 | 47 | 22.714 | 130.788 |
| August | 16.176 | 9.500 | 1.412 | 26 | 21.968 | 103.334 |
| September | 19.281 | 7.922 | 940 | 130 | 20.439 | 111.447 |
| October | 25.722 | 12.261 | 1.293 | 20 | 23.117 | 121.580 |
| November | 36.215 | 11.464 | 1.270 | 32 | 19.697 | 135.752 |
| December | 23.477 | 11.909 | 2.055 | 41 | 14.007 | 129.854 |
| 016 | | | | | | |
| January | 16.690 | 9.107 | 1.594 | - | 16.032 | 111.203 |

¹ Care should be taken when comparing data for May 2004 onwards with pre-May 2004 data due to methodological changes resulting from the accession of Cyprus to the EU. Notes: 1. Because of rounding there may be slight discrepancies between the totals shown and the sum of constituent items.

^{2.} European Union consisting of the 28 Member States.

Table 3: Trade by country, January - January 2016

| | | Imports A | Exports / Dispatches | | |
|--------|---------------------------------------|----------------|----------------------|------------|--------------|
| (| Country | (c.i | i.f.) | (f.e | o.b.) |
| | | €000's | % | €000's | % |
| гот | AL | 335.400 | 100,00 | 111.203 | 100,00 |
| EUR | OPEAN UNION | 246.116 | 73,38 | 50.626 | 45,53 |
| AΤ | Austria | 1.650 | 0,49 | 1.211 | 1,09 |
| E | Belgium | 18.308 | 5,46 | 351 | 0,32 |
| G | Bulgaria | 2.826 | 0,84 | 815 | 0,73 |
| R | Croatia | 49 | 0,01 | 229 | 0,21 |
| Y | Cyprus | - | - | - | - |
| Z | Czech Republic | 1.809 | 0,54 | 3.342 | 3,01 |
| K | Denmark | 1.140 | 0,34 | 483 | 0,43 |
| Е | Estonia | 742 | 0,22 | 248 | 0,22 |
| | Finland | 902 | 0,27 | 117 | 0,11 |
| 2 | France | 16.736 | 4,99 | 1.194 | 1,07 |
| E | Germany | 28.612 | 8,53 | 2.577 | 2,32 |
| R | Greece | 82.281 | 24,53 | 18.544 | 16,68 |
| U | Hungary | 1.323 | 0,39 | 32 | 0,03 |
| | Ireland | 812 | 0,24 | 156 | 0,14 |
| | Italy | 22.948 | 6,84 | 993 | 0,89 |
| V | Latvia | 382 | 0,11 | 373 | 0,34 |
| | Lithuania | 430 | 0,13 | 463 | 0,42 |
| J T | Luxembourg | 150 | 0,04 | - | - 0.45 |
| T L | Malta | 133 | 0,04 | 498 | 0,45 |
| _ | Netherlands Poland | 13.905 | 4,15 0,74 | 978 931 | 0,88 0,84 |
| Γ | Portugal | 2.498 1.215 | 0,74 | 931 | 0,84 |
|) | Romania | 2.444 | 0,73 | 1.440 | 1,29 |
| ζ. | Slovakia | 748 | 0,73 | 4.390 | 3,95 |
| | Slovenia | 172 | 0,05 | 395 | 0,36 |
| 3 | Spain | 16.249 | 4,84 | 302 | 0,27 |
| Ξ. | Sweden | 1.126 | 0,34 | 1.144 | 1,03 |
| В | United Kingdom | 26.526 | 7,91 | 9.413 | 8,46 |
| | ER EUROPEAN NTRIES/TERRITORIES | 14.705 | 4,38 | 5.204 | 4,68 |
| L | Albania | <u>-</u> | - | 54 | 0,05 |
| D | Andorra | - | - | - | - |
| Y | Belarus | 75 | 0,02 | 128 | 0,12 |
| A | Bosnia and Herzegovina | - | - | 161 | 0,14 |
|) | Faroe Islands | - | - | - | - |
| K | Former Yugoslav Republic of Macedonia | 57 | 0,02 | 105 | 0,09 |
| [| Gibraltar | - | - | - | - |
| A | Holy See | - | - | - | - |
| | Iceland | 1 | - | 1 | - |
| K | Kosovo (under UNSCR 1244) | - | - | 9 | 0,01 |
| | Liechtenstein | 2 | - | - | - |
| D | Moldova | 20 | 0,01 | - | - |
| Ε | Montenegro | - | - | 1.694 | 1,52 |

Notes:
1. The General trade system is applied.
2. Dispatches to EU countries include also goods which were initially imported from third countries and placed under customs warehouses.
3. Kosovo, as defined by the United Nations Security Council Resolution 1244 of 10 June 1999.

Table 3: Trade by country, January - January 2016 - continued

| | | Imports / | Arrivals | Exports / | Dispatches |
|----------|--------------------------------|-----------|----------|-----------|------------|
| (| Country | (c.i. | | (f.o | |
| | <i>y</i> | €000's | % | €000's | % |
| NO | Norway | 3.520 | 1,05 | 290 | 0,26 |
| RU | Russia | 786 | 0,23 | 211 | 0,19 |
| SM | San Marino | - | - | - | - |
| XS | Serbia | 750 | 0,22 | 137 | 0,12 |
| СН | Switzerland | 3.340 | 1,00 | 1.535 | 1,38 |
| TR | Turkey | 2.624 | 0,78 | 32 | 0,03 |
| UA | Ukraine | 3.529 | 1,05 | 846 | 0,76 |
| NOF | ATH AFRICA | 6.515 | 1,94 | 7.909 | 7,11 |
| DZ | Algeria | 827 | 0,25 | 341 | 0,31 |
| XC | Ceuta | - | - | - | - |
| EG | Egypt | 1.150 | 0,34 | 1.223 | 1,10 |
| LY | Lybia | 4.511 | 1,35 | 6.116 | 5,50 |
| XL | Melilla | - | - | - | - |
| MA | Morocco | 27 | 0,01 | 16 | 0,01 |
| TN | Tunisia | - | - | 213 | 0,19 |
| EH | Western Sahara | - | - | - | - |
| ОТН | IER AFRICAN COUNTRIES | 1.050 | 0,31 | 2.195 | 1,97 |
| AO | Angola | - | - | 1 | - |
| BJ | Benin | - | - | - | - |
| BW | Botswana | 71 | 0,02 | 111 | 0,10 |
| Ю | British Indian Ocean Territory | - | - | - | - |
| BF | Burkina Faso | - | - | 3 | - |
| BI | Burundi | - | - | - | - |
| CM | Cameroon | 6 | - | 14 | 0,01 |
| CV | Cape Verde | - | - | - | - |
| CF | Central African Republic | - | - | - | - |
| TD | Chad | - | - | - | - |
| KM | Comoros | - | - | - | - |
| CG | Congo | - | - | - | - |
| CD | Congo (Zaire) | - | - | 11 | 0,01 |
| CI | Cote d' Ivoire | - | - | 12 | 0,01 |
| DJ | Djibouti | 198 | 0,06 | - | - |
| GQ | Equatorial Guinea | - | - | - | - |
| ER ET | Eritrea Ethiopia | 2 | - | 447 | 0,40 |
| GA | Gabon | 2 | - | 10 | 0,40 |
| GA GM | Gambia | - | - | 9 | 0,01 |
| GM GH | Ghana | 2 | - | 1 | 0,01 |
| GN | Guinea | _ | - | - | - |
| GW | Guinea-Bissau | - - | - - | - - | - |
| KE | Kenya | 126 | 0,04 | 260 | 0,23 |
| LS | Lesotho | - | - | - | - |
| LR | Liberia | - | - | 19 | 0,02 |
| MG | Madagascar | 29 | 0,01 | 9 | 0,01 |
| MW | Malawi | - | - | - - | - |
| ML | Mali | - | - | - | - |
| | | | | | |

Notes:
1. The General trade system is applied.
2. Dispatches to EU countries include also goods which were initially imported from third countries and placed under customs warehouses.
3. Kosovo, as defined by the United Nations Security Council Resolution 1244 of 10 June 1999.

Table 3: Trade by country, January - January 2016 - continued

| | Country Mauritania Mayotte Mozambique | Imports / | Arrivals | Exports / | Dispatches |
|------|---|-----------|----------|-----------|------------|
| Cot | Mauritania Mauritius | (c.i. | f.) | (f.o | .b.) |
| | fauritania fauritius fayotte fozambique famibia figer figeria | €000's | % | €000's | % |
| MR M | 1auritania | - | - | - | - |
| 1U M | fauritius | - | - | 101 | 0,09 |
| T N | layotte | - | - | - | - |
| Z N | 1ozambique | - | - | - | - |
| A N | Iamibia | 218 | 0,07 | - | - |
| E N | liger | - | - | 37 | 0,03 |
| G N | ligeria | 31 | 0,01 | 36 | 0,03 |
| W R | wanda | = | - | - | - |
| H S | aint Helena | - | - | - | - |
| Γ S | ao Tome and Principe | - | - | - | - |
| N S | enegal | 84 | 0,03 | 19 | 0,02 |
| | | - | - | 52 | 0,05 |
| | ierra Leone | - | - | - | - |
|) S | omalia | - | - | 159 | 0,14 |
| | outh Africa | 263 | 0,08 | 390 | 0,35 |
| | outh Sudan | - | - | 16 | 0,01 |
| | | - | - | 346 | 0,31 |
| | waziland | - | - | - | - |
| | anzania | - | - | 108 | 0,10 |
| | ogo | - | - | 1 | - |
| | Jganda | 21 | 0,01 | - | - |
| | ambia | - | - | - | - |
| N Z | imbabwe | - | - | 26 | 0,02 |
| ORTI | H AMERICA | 3.441 | 1,03 | 900 | 0,81 |
| | anada | 335 | 0,10 | 131 | 0,12 |
| | Greenland | - | - | - | - |
| | aint Pierre and Miquelon | - | - | - | - |
| S U | Inited States | 3.106 | 0,93 | 769 | 0,69 |
| ENTR | AL AMERICA AND CARIBBEAN | 4.216 | 1,26 | 860 | 0,77 |
| . A | ınguilla | - | - | - | - |
| G A | antigua and Barbuda | = | - | - | - |
| W A | uruba | - | - | - | - |
| S B | ahamas | - | - | - | - |
| в в | arbados | - | - | - | - |
| Z B | elize | - | - | - | - |
| M B | ermuda | - | - | - | - |
| Q B | ionaire, Sint Eustatious and Saba | - | - | - | - |
| | ayman Islands | - | - | - | - |
| | osta Rica | - | - | - | - |
| | duba | 3.664 | 1,09 | - | - |
| | ^l uracao | - | - | 10 | 0,01 |
| | Oominica | - | - | - | - |
| | Oominican Republic | 34 | 0,01 | - | - |
| | l Salvador | - | - | - | - |
| | renada | - | - | 11 | 0,01 |
| T G | uatemala | - | - | - | - |

Notes:
1. The General trade system is applied.
2. Dispatches to EU countries include also goods which were initially imported from third countries and placed under customs warehouses.
3. Kosovo, as defined by the United Nations Security Council Resolution 1244 of 10 June 1999.

Table 3: Trade by country, January - January 2016 - continued

| | | Imports / | Arrivals | Exports / | Dispatches |
|------|--------------------------------|-----------|----------|-----------|------------|
| Co | untry | (c.i. | f.) | (f.o | .b.) |
| | v | €000's | % | €000's | % |
| -IT | Haiti | - | _ | - | - |
| | Honduras | 8 | - | 504 | 0,45 |
| М. | Jamaica | _ | _ | 19 | 0,02 |
| 1X | Mexico | 505 | 0,15 | 290 | 0,26 |
| IS I | Montserrat | - | - | - | - |
| I | Nicaragua | 4 | _ | - | - |
| A : | Panama | - | - | 3 | - |
| L | Saint Barthelemy | - | - | - | - |
| X | Sint Maarten (Dutch part) | - | - | 10 | 0,01 |
| N : | St Kitts and Nevis | - | - | 10 | 0,01 |
| C | St Lucia | - | - | - | - |
| C : | St Vincent and the Grenadines | - | - | - | - |
| T ' | Trinidad and Tobago | - | - | 2 | - |
| C ' | Turks and Caicos Islands | - | - | - | - |
| G ' | Virgin Islands (British) | - | - | - | - |
| I | Virgin Islands (US) | - | - | - | - |
| OUT | H AMERICA | 1.603 | 0,48 | 86 | 0,08 |
| R . | Argentina | 266 | 0,08 | 48 | 0,04 |
| O 1 | Bolivia | - | - | - | - |
| R I | Brazil | 1.123 | 0,33 | 4 | - |
| L (| Chile | 53 | 0,02 | 24 | 0,02 |
| 0 | Colombia | 28 | 0,01 | - | - |
| C 1 | Ecuador | 60 | 0,02 | - | - |
| K] | Falkland Islands | - | - | - | - |
| Y | Guyana | - | - | - | - |
| Y 1 | Paraguay | - | - | - | - |
| E 1 | Peru | 32 | 0,01 | 10 | 0,01 |
| 2 | Suriname | - | - | - | - |
| Y | Uruguay | 41 | 0,01 | - | - |
| Ε ' | Venezuela | - | - | - | - |
| EAR | AND MIDDLE EASTERN COUNTRIES | 12.995 | 3,87 | 16.690 | 15,01 |
| М . | Armenia | - | - | 47 | 0,04 |
| Ζ. | Azerbaijan | - | - | 49 | 0,04 |
| Η . | Bahrain | 20 | 0,01 | 358 | 0,32 |
| E | Georgia | 11 | - | 34 | 0,03 |
| | Iran | 94 | 0,03 | 184 | 0,17 |
| | Iraq | - | - | 315 | 0,28 |
| | Israel | 9.515 | 2,84 | 9.098 | 8,18 |
| | Jordan | 29 | 0,01 | 608 | 0,55 |
| | Kuwait | 236 | 0,07 | 695 | 0,63 |
| | Lebanon | 546 | 0,16 | 1.706 | 1,53 |
| | Occupied Palestinian Territory | - | - | - | - |
| | Oman | - | - | 292 | 0,26 |
| | Qatar | 93 | 0,03 | 365 | 0,33 |
| | Saudi Arabia | 797 | 0,24 | 1.515 | 1,36 |
| Y | Syria | 3 | - | - | - |

Notes:
1. The General trade system is applied.
2. Dispatches to EU countries include also goods which were initially imported from third countries and placed under customs warehouses.
3. Kosovo, as defined by the United Nations Security Council Resolution 1244 of 10 June 1999.

Table 3: Trade by country, January - January 2016 - continued

| | | Imports / | Arrivals | Exports / 1 | Dispatche |
|-----|------------------------------------|-----------|-------------|-------------|-----------|
| Co | ountry | (c.i. | f.) | (f.o | .b.) |
| | • | €000's | % | €000's | % |
| ΛE | United Arab Emirates | 1.649 | 0,49 | 1.406 | 1,26 |
| | Yemen | - | - | 16 | 0,01 |
| THE | R ASIAN COUNTRIES | 37.082 | 11,06 | 9.107 | 8,19 |
| ΑF | Afghanistan | - | - | - | _ |
| | Bangladesh | 239 | 0,07 | 64 | 0,06 |
| | Bhutan | - | - | - | , - |
| | Brunei | <u>-</u> | - | 11 | 0,01 |
| | Cambodia | - | - | 19 | 0,02 |
| | China | 17.131 | 5,11 | 2.525 | 2,27 |
| | East Timor | - | - | 20 | 0,02 |
| | Hong Kong | 1.094 | 0,33 | 1.104 | 0,99 |
| | India | 4.431 | 1,32 | 627 | 0,56 |
| | Indonesia | 1.791 | 0,53 | 140 | 0,13 |
| • | Japan | 3.806 | 1,13 | 20 | 0,02 |
| Z | Kazakhstan | - | - | - | - |
| P | Korea(North) | - | - | 22 | 0,02 |
| R | Korea(South) | 1.256 | 0,37 | 501 | 0,45 |
| G | Kyrgyzstan | - | - | - | _ |
| A | Laos | - | - | - | _ |
| О | Macao | - | - | 5 | - |
| Y | Malaysia | 666 | 0,20 | 759 | 0,68 |
| V | Maldives | - | - | 44 | 0,04 |
| N | Mongolia | - | - | 11 | 0,01 |
| M | Myanmar (Burma) | - | - | 55 | 0,05 |
| P | Nepal | - | - | 15 | 0,01 |
| K | Pakistan | 286 | 0,09 | 235 | 0,21 |
| I | Philippines | 157 | 0,05 | 137 | 0,12 |
| j | Singapore | 645 | 0,19 | 752 | 0,68 |
| ζ | Sri Lanka | 96 | 0,03 | 178 | 0,16 |
| W | Taiwan | 1.646 | 0,49 | 244 | 0,22 |
| ſ | Tajikistan | - | - | - | - |
| Н | Thailand | 1.097 | 0,33 | 236 | 0,21 |
| M | Turkmenistan | - | - | - | - |
| Z | Uzbekistan | - | - | 3 | - |
| N | Viet-Nam | 2.740 | 0,82 | 1.382 | 1,24 |
| UST | RALIA AND NEW ZEALAND | 576 | 0,17 | 1.594 | 1,43 |
| U | Australia | 123 | 0,04 | 1.558 | 1,40 |
| X | Christmas Island | - | - | - | - |
| 2 | Cocos Islands(Keeling Islands) | - | - | - | - |
| K | Cook Islands | - | - | - | - |
| M | Heard Island and Mc-Donald Islands | - | - | - | - |
| Z | New Zealand | 453 | 0,13 | 36 | 0,03 |
| U | Niue | - | - | - | - |
| F | Norfolk Island | - | - | - | - |
| K | Tokelau | - | - | _ | _ |

Notes:
1. The General trade system is applied.
2. Dispatches to EU countries include also goods which were initially imported from third countries and placed under customs warehouses.
3. Kosovo, as defined by the United Nations Security Council Resolution 1244 of 10 June 1999.

Table 3: Trade by country, January - January 2016 - continued

| | Country OTHER COUNTRIES OF OCEANIA AND | Imports / | Arrivals | Exports / | Dispatches |
|-----|--|-----------|----------|-----------|------------|
| C | Country | (c.i. | f.) | (f.o | .b.) |
| | | €000's | % | €000's | % |
| | IER COUNTRIES OF OCEANIA AND AR REGIONS | - | - | - | - |
| AS | American Samoa | - | - | - | - |
| AQ | Antarctica | - | - | - | - |
| BV | Bouvet Island | - | - | - | - |
| FJ | Fiji | - | - | - | - |
| PF | French Polynesia | - | - | - | - |
| TF | French Southern Territories | - | - | - | - |
| GU | Guam | - | - | - | - |
| KI | Kiribati | - | - | - | - |
| MH | Marshall Islands | - | - | - | - |
| FM | Micronesia | - | - | - | - |
| NR | Nauru | - | - | - | - |
| NC | New Caledonia | - | - | - | - |
| MP | Northern Mariana Islands | - | - | - | - |
| PW | Palau | - | - | - | - |
| PG | Papua New Guinea | - | - | - | - |
| PN | Pitcairn | - | - | - | - |
| WS | Samoa | - | - | - | - |
| SB | Solomon Islands | - | - | - | - |
| GS | South Georgia and South Sandwich Islands | - | - | - | - |
| TO | Tonga | - | - | - | - |
| TV | Tuvalu | - | - | - | - |
| UM | United States Minor Outlying Islands | - | - | - | - |
| VU | Vanuatu | - | - | - | - |
| WF | Wallis and Futuna | - | - | - | - |
| COU | INTRIES AND TERRITORIES N/S | 7.102 | 2,12 | 612 | 0,55 |
| QU | Countries and territories not specified | 7.102 | 2,12 | 612 | 0,55 |
| STO | RES AND PROVISIONS | - | - | 10.826 | 9,74 |
| QQ | Stores and provisions | - | - | 10.826 | 9,74 |
| HIG | H SEAS | - | - | 4.594 | 4,13 |
| QP | High Seas | - | - | 4.594 | 4,13 |

Notes:
1. The General trade system is applied.
2. Dispatches to EU countries include also goods which were initially imported from third countries and placed under customs warehouses.
3. Kosovo, as defined by the United Nations Security Council Resolution 1244 of 10 June 1999.

| | | • | rts / Arrivals c.i.f.) | i . | | • | / Dispatches | | | Trade | e Balance | |
|-------------------|---------|---------|---------------------------|-------------|---------|---------|--------------|-------------|----------|----------|-----------|-------------|
| Country | | inuary | , | y - January | | anuary | | y - January | Ja | nuary | January | y - January |
| | 2015 | 2016 | 2015 | 2016 | 2015 | 2016 | 2015 | 2016 | 2015 | 2016 | 2015 | 2016 |
| TOTAL | 388.600 | 335.400 | 388.600 | 335.400 | 260.257 | 111.203 | 260.257 | 111.203 | -128.343 | -224.197 | -128.343 | -224.197 |
| EUROPEAN UNION | 285.500 | 246.116 | 285.500 | 246.116 | 210.595 | 50.626 | 210.595 | 50.626 | -74.904 | -195.490 | -74.904 | -195.490 |
| AT Austria | 2.779 | 1.650 | 2.779 | 1.650 | 911 | 1.211 | 911 | 1.211 | -1.868 | -438 | -1.868 | -438 |
| BE Belgium | 6.613 | 18.308 | 6.613 | 18.308 | 332 | 351 | 332 | 351 | -6.281 | -17.957 | -6.281 | -17.957 |
| BG Bulgaria | 34.587 | 2.826 | 34.587 | 2.826 | 623 | 815 | 623 | 815 | -33.964 | -2.011 | -33.964 | -2.011 |
| HR Croatia | 78 | 49 | 78 | 49 | 220 | 229 | 220 | 229 | 142 | 180 | 142 | 180 |
| CY Cyprus | - | - | - | - | - | - | - | - | - | - | - | - |
| CZ Czech Republic | 1.697 | 1.809 | 1.697 | 1.809 | 551 | 3.342 | 551 | 3.342 | -1.146 | 1.533 | -1.146 | 1.533 |
| DK Denmark | 1.795 | 1.140 | 1.795 | 1.140 | 83 | 483 | 83 | 483 | -1.712 | -658 | -1.712 | -658 |
| EE Estonia | 201 | 742 | 201 | 742 | 217 | 248 | 217 | 248 | 17 | -495 | 17 | -495 |
| FI Finland | 938 | 902 | 938 | 902 | 447 | 117 | 447 | 117 | -491 | -785 | -491 | -785 |
| FR France | 21.236 | 16.736 | 21.236 | 16.736 | 1.059 | 1.194 | 1.059 | 1.194 | -20.177 | -15.542 | -20.177 | -15.542 |
| DE Germany | 28.063 | 28.612 | 28.063 | 28.612 | 2.687 | 2.577 | 2.687 | 2.577 | -25.377 | -26.036 | -25.377 | -26.036 |
| GR Greece | 92.817 | 82.281 | 92.817 | 82.281 | 14.767 | 18.544 | 14.767 | 18.544 | -78.050 | -63.737 | -78.050 | -63.737 |
| HU Hungary | 958 | 1.323 | 958 | 1.323 | 105 | 32 | 105 | 32 | -853 | -1.292 | -853 | -1.292 |
| IE Ireland | 513 | 812 | 513 | 812 | 158.674 | 156 | 158.674 | 156 | 158.162 | -656 | 158.162 | -656 |
| IT Italy | 23.558 | 22.948 | 23.558 | 22.948 | 2.108 | 993 | 2.108 | 993 | -21.450 | -21.956 | -21.450 | -21.956 |
| LV Latvia | 375 | 382 | 375 | 382 | 3 | 373 | 3 | 373 | -371 | -9 | -371 | -9 |
| LT Lithuania | 200 | 430 | 200 | 430 | 493 | 463 | 493 | 463 | 293 | 33 | 293 | 33 |
| LU Luxembourg | 43 | 150 | 43 | 150 | 13 | - | 13 | - | -31 | -150 | -31 | -150 |
| MT Malta | 207 | 133 | 207 | 133 | 307 | 498 | 307 | 498 | 100 | 365 | 100 | 365 |
| NL Netherlands | 13.372 | 13.905 | 13.372 | 13.905 | 2.052 | 978 | 2.052 | 978 | -11.320 | -12.927 | -11.320 | -12.927 |
| PL Poland | 1.985 | 2.498 | 1.985 | 2.498 | 147 | 931 | 147 | 931 | -1.838 | -1.567 | -1.838 | -1.567 |
| PT Portugal | 725 | 1.215 | 725 | 1.215 | 82 | 9 | 82 | 9 | -644 | -1.205 | -644 | -1.205 |
| RO Romania | 3.863 | 2.444 | 3.863 | 2.444 | 899 | 1.440 | 899 | 1.440 | -2.965 | -1.004 | -2.965 | -1.004 |
| SK Slovakia | 661 | 748 | 661 | 748 | 2.434 | 4.390 | 2.434 | 4.390 | 1.772 | 3.642 | 1.772 | 3.642 |

| • | Country | | • | ts / Arrivals e.i.f.) | | | Exports / (f.o | Dispatches .b.) | 1 Tauc Balance | | | | |
|----|---------------------------------------|--------|--------|--------------------------|-----------|--------|----------------|--------------------|----------------|---------|---------|---------|-----------|
| • | country | Jai | nuary | January | - January | Jar | uary | January | - January | Jan | uary | January | - January |
| | | 2015 | 2016 | 2015 | 2016 | 2015 | 2016 | 2015 | 2016 | 2015 | 2016 | 2015 | 2016 |
| SI | Slovenia | 143 | 172 | 143 | 172 | 11.655 | 395 | 11.655 | 395 | 11.512 | 222 | 11.512 | 222 |
| ES | Spain | 15.412 | 16.249 | 15.412 | 16.249 | 246 | 302 | 246 | 302 | -15.166 | -15.947 | -15.166 | -15.947 |
| SE | Sweden | 1.205 | 1.126 | 1.205 | 1.126 | 1.545 | 1.144 | 1.545 | 1.144 | 341 | 17 | 341 | 17 |
| GB | United Kingdom | 31.474 | 26.526 | 31.474 | 26.526 | 7.936 | 9.413 | 7.936 | 9.413 | -23.538 | -17.113 | -23.538 | -17.113 |
| | IER EUROPEAN INTRIES/TERRITORIES | 26.613 | 14.705 | 26.613 | 14.705 | 4.510 | 5.204 | 4.510 | 5.204 | -22.103 | -9.501 | -22.103 | -9.501 |
| AL | Albania | - | - | - | - | 14 | 54 | 14 | 54 | 14 | 54 | 14 | 54 |
| AD | Andorra | 1 | - | 1 | - | 1 | - | 1 | - | - | - | - | _ |
| BY | Belarus | 3 | 75 | 3 | 75 | 38 | 128 | 38 | 128 | 35 | 53 | 35 | 53 |
| BA | Bosnia and Herzegovina | - | - | - | - | 10 | 161 | 10 | 161 | 10 | 161 | 10 | 161 |
| FO | Faroe Islands | - | - | - | - | - | - | - | - | - | - | - | - |
| MK | Former Yugoslav Republic of Macedonia | 71 | 57 | 71 | 57 | 95 | 105 | 95 | 105 | 25 | 48 | 25 | 48 |
| GI | Gibraltar | - | - | - | - | - | - | - | - | - | - | - | - |
| VA | Holy See | - | - | - | - | - | - | - | - | - | - | - | - |
| IS | Iceland | - | 1 | - | 1 | 3 | 1 | 3 | 1 | 3 | - | 3 | - |
| XK | Kosovo (under UNSCR 1244) | - | - | - | - | 13 | 9 | 13 | 9 | 13 | 9 | 13 | 9 |
| LI | Liechtenstein | - | 2 | - | 2 | - | - | - | - | - | -2 | - | -2 |
| MD | Moldova | 1.656 | 20 | 1.656 | 20 | 19 | - | 19 | - | -1.637 | -20 | -1.637 | -20 |
| ME | Montenegro | - | - | - | - | - | 1.694 | - | 1.694 | - | 1.694 | - | 1.694 |
| NO | Norway | 399 | 3.520 | 399 | 3.520 | 633 | 290 | 633 | 290 | 235 | -3.231 | 235 | -3.231 |
| RU | Russia | 19.088 | 786 | 19.088 | 786 | 2.288 | 211 | 2.288 | 211 | -16.800 | -575 | -16.800 | -575 |
| SM | San Marino | - | - | - | - | - | - | - | - | - | - | - | - |
| XS | Serbia | 849 | 750 | 849 | 750 | 203 | 137 | 203 | 137 | -646 | -613 | -646 | -613 |
| СН | Switzerland | 2.659 | 3.340 | 2.659 | 3.340 | 790 | 1.535 | 790 | 1.535 | -1.870 | -1.804 | -1.870 | -1.804 |
| TR | Turkey | 150 | 2.624 | 150 | 2.624 | 36 | 32 | 36 | 32 | -114 | -2.592 | -114 | -2.592 |
| UA | Ukraine | 1.738 | 3.529 | 1.738 | 3.529 | 366 | 846 | 366 | 846 | -1.371 | -2.684 | -1.371 | -2.684 |

Note: Kosovo, as defined by United Nations Security Council Resolution 1244 of 10 June 1999 .

| Country | | _ | s / Arrivals .i.f.) | | | Exports / i | Dispatches .b.) | | Trade Balance | | | |
|-----------------------------------|-------|-------|------------------------|-----------|-------|-------------|--------------------|-----------|---------------|-------|-----------|---------|
| Country | Jan | uary | January | - January | Jar | uary | January | - January | Janı | ıary | January - | January |
| | 2015 | 2016 | 2015 | 2016 | 2015 | 2016 | 2015 | 2016 | 2015 | 2016 | 2015 | 2016 |
| NORTH AFRICA | 1.544 | 6.515 | 1.544 | 6.515 | 4.534 | 7.909 | 4.534 | 7.909 | 2.990 | 1.394 | 2.990 | 1.394 |
| DZ Algeria | 45 | 827 | 45 | 827 | 1.026 | 341 | 1.026 | 341 | 981 | -485 | 981 | -485 |
| XC Ceuta | - | - | - | - | - | - | - | - | - | - | - | - |
| EG Egypt | 1.319 | 1.150 | 1.319 | 1.150 | 2.982 | 1.223 | 2.982 | 1.223 | 1.663 | 73 | 1.663 | 73 |
| LY Lybia | - | 4.511 | - | 4.511 | 234 | 6.116 | 234 | 6.116 | 234 | 1.604 | 234 | 1.604 |
| XL Melilla | - | - | - | - | - | - | - | - | - | - | - | - |
| MA Morocco | 164 | 27 | 164 | 27 | 202 | 16 | 202 | 16 | 38 | -11 | 38 | -11 |
| TN Tunisia | 16 | - | 16 | - | 90 | 213 | 90 | 213 | 74 | 213 | 74 | 213 |
| EH Western Sahara | - | - | - | - | - | - | - | - | - | - | - | - |
| OTHER AFRICAN COUNTRIES | 979 | 1.050 | 979 | 1.050 | 1.424 | 2.195 | 1.424 | 2.195 | 444 | 1.144 | 444 | 1.144 |
| AO Angola | - | - | - | - | 65 | 1 | 65 | 1 | 65 | 1 | 65 | 1 |
| BJ Benin | - | - | - | - | - | - | - | - | - | - | - | - |
| BW Botswana | - | 71 | - | 71 | - | 111 | - | 111 | - | 40 | - | 40 |
| IO British Indian Ocean Territory | - | - | - | - | - | - | - | - | - | - | - | - |
| BF Burkina Faso | - | - | - | - | - | 3 | - | 3 | - | 3 | - | 3 |
| BI Burundi | - | - | - | - | - | - | - | - | - | - | - | - |
| CM Cameroon | 120 | 6 | 120 | 6 | - | 14 | - | 14 | -120 | 9 | -120 | 9 |
| CV Cape Verde | - | - | - | - | - | - | - | - | - | - | - | - |
| CF Central African Republic | - | - | - | - | - | - | - | - | - | - | - | - |
| TD Chad | - | - | - | - | - | - | - | - | - | - | - | - |
| KM Comoros | - | - | - | - | - | - | - | - | - | - | - | - |
| CG Congo | - | - | - | - | - | - | - | - | - | - | - | - |
| CD Congo (Zaire) | 28 | - | 28 | - | 18 | 11 | 18 | 11 | -10 | 11 | -10 | 11 |
| CI Cote d' Ivoire | - | - | - | - | - | 12 | - | 12 | - | 12 | - | 12 |
| DJ Djibouti | - | 198 | - | 198 | - | - | - | - | - | -198 | - | -198 |
| GQ Equatorial Guinea | - | - | - | - | - | - | - | - | - | - | - | - |

| Country | | - | s / Arrivals .i.f.) | | | Exports / I | Dispatches .b.) | | | Trade | Balance | |
|--------------------------|------|------|------------------------|-----------|------|-------------|--------------------|-----------|------|-------|-----------|---------|
| Country | Jan | uary | January - | - January | Jar | uary | January | - January | Janu | ary | January - | January |
| | 2015 | 2016 | 2015 | 2016 | 2015 | 2016 | 2015 | 2016 | 2015 | 2016 | 2015 | 2016 |
| ER Eritrea | - | - | - | - | - | - | - | - | - | - | - | - |
| ET Ethiopia | 13 | 2 | 13 | 2 | - | 447 | - | 447 | -13 | 445 | -13 | 445 |
| GA Gabon | - | - | - | - | - | 10 | - | 10 | - | 10 | - | 10 |
| GM Gambia | - | - | - | - | 9 | 9 | 9 | 9 | 9 | 9 | 9 | 9 |
| GH Ghana | 4 | 2 | 4 | 2 | 31 | 1 | 31 | 1 | 27 | -1 | 27 | -1 |
| GN Guinea | - | - | - | - | 27 | - | 27 | - | 27 | - | 27 | - |
| GW Guinea-Bissau | - | - | - | - | - | - | - | - | - | - | - | - |
| KE Kenya | 106 | 126 | 106 | 126 | 184 | 260 | 184 | 260 | 79 | 134 | 79 | 134 |
| LS Lesotho | - | - | - | - | - | - | - | - | - | - | - | - |
| LR Liberia | - | - | - | - | 25 | 19 | 25 | 19 | 25 | 19 | 25 | 19 |
| MG Madagascar | - | 29 | - | 29 | - | 9 | - | 9 | - | -20 | - | -20 |
| MW Malawi | - | - | - | - | _ | - | - | - | - | - | - | - |
| ML Mali | - | - | - | - | 42 | - | 42 | - | 42 | - | 42 | - |
| MR Mauritania | 112 | - | 112 | - | _ | - | - | - | -112 | - | -112 | - |
| MU Mauritius | = | - | - | - | 98 | 101 | 98 | 101 | 98 | 101 | 98 | 101 |
| YT Mayotte | = | - | - | - | - | - | _ | - | - | - | - | - |
| MZ Mozambique | = | - | - | - | 9 | - | 9 | - | 9 | - | 9 | - |
| NA Namibia | 47 | 218 | 47 | 218 | - | - | _ | - | -47 | -218 | -47 | -218 |
| NE Niger | = | - | - | - | - | 37 | _ | 37 | - | 37 | - | 37 |
| NG Nigeria | 25 | 31 | 25 | 31 | 38 | 36 | 38 | 36 | 13 | 5 | 13 | 5 |
| RW Rwanda | = | - | - | - | - | - | _ | - | - | - | - | - |
| SH Saint Helena | - | - | - | - | _ | - | - | - | - | - | - | - |
| ST Sao Tome and Principe | = | - | - | - | - | - | - | - | - | - | - | - |
| SN Senegal | 59 | 84 | 59 | 84 | 26 | 19 | 26 | 19 | -34 | -65 | -34 | -65 |
| SC Seychelles | 73 | - | 73 | - | 24 | 52 | 24 | 52 | -49 | 52 | -49 | 52 |
| SL Sierra Leone | = | - | - | - | - | - | - | - | - | - | - | - |
| SO Somalia | = | - | - | _ | 69 | 159 | 69 | 159 | 69 | 159 | 69 | 159 |

| Country | | Imports / Arrivals (c.i.f.) | | | | Exports / Dispatches (f.o.b.) January January - January | | | | Trade Balance | | | |
|--------------------------------------|-------|-----------------------------|---------|-----------|-------|--|---------|-----------|--------|---------------|---------|-----------|--|
| Country | Jan | uary | January | - January | Jan | uary | January | - January | Jan | uary | January | - January | |
| | 2015 | 2016 | 2015 | 2016 | 2015 | 2016 | 2015 | 2016 | 2015 | 2016 | 2015 | 2016 | |
| ZA South Africa | 385 | 263 | 385 | 263 | 137 | 390 | 137 | 390 | -248 | 127 | -248 | 127 | |
| SS South Sudan | - | - | - | - | 25 | 16 | 25 | 16 | 25 | 16 | 25 | 16 | |
| SD Sudan | - | - | - | - | 235 | 346 | 235 | 346 | 235 | 346 | 235 | 346 | |
| SZ Swaziland | - | - | - | - | - | - | - | - | - | - | - | - | |
| TZ Tanzania | - | - | - | - | 58 | 108 | 58 | 108 | 58 | 108 | 58 | 108 | |
| TG Togo | - | - | - | - | 87 | 1 | 87 | 1 | 87 | 1 | 87 | 1 | |
| UG Uganda | 4 | 21 | 4 | 21 | 169 | - | 169 | - | 165 | -21 | 165 | -21 | |
| ZM Zambia | - | - | - | - | - | - | - | - | - | - | - | - | |
| ZW Zimbabwe | 1 | - | 1 | - | 47 | 26 | 47 | 26 | 46 | 26 | 46 | 26 | |
| NORTH AMERICA | 4.805 | 3.441 | 4.805 | 3.441 | 645 | 900 | 645 | 900 | -4.160 | -2.540 | -4.160 | -2.540 | |
| CA Canada | 354 | 335 | 354 | 335 | 113 | 131 | 113 | 131 | -240 | -204 | -240 | -204 | |
| GL Greenland | - | - | - | - | - | - | - | - | - | - | - | - | |
| PM Saint Pierre and Miquelon | - | - | - | - | - | - | - | - | - | - | - | - | |
| US United States | 4.452 | 3.106 | 4.452 | 3.106 | 532 | 769 | 532 | 769 | -3.920 | -2.336 | -3.920 | -2.336 | |
| CENTRAL AMERICA AND CARIBBEAN | 2.565 | 4.216 | 2.565 | 4.216 | 1.213 | 860 | 1.213 | 860 | -1.352 | -3.356 | -1.352 | -3.356 | |
| AI Anguilla | - | - | - | - | - | - | - | - | - | - | - | - | |
| AG Antigua and Barbuda | - | - | - | - | - | - | - | - | - | - | - | - | |
| AW Aruba | - | - | - | - | - | - | - | - | - | - | - | - | |
| BS Bahamas | - | - | - | - | 3 | - | 3 | - | 3 | - | 3 | - | |
| BB Barbados | - | - | - | - | - | - | - | - | - | - | - | - | |
| BZ Belize | - | - | - | - | - | - | - | - | - | - | - | - | |
| BM Bermuda | - | - | - | - | - | - | - | - | - | - | - | - | |
| BQ Bonaire, Sint Eustatious and Saba | - | - | - | - | - | - | - | - | - | - | - | - | |
| KY Cayman Islands | - | - | - | - | - | - | - | - | - | - | - | - | |
| CR Costa Rica | - | _ | _ | _ | _ | _ | _ | _ | _ | _ | _ | _ | |

| Country | | - | s / Arrivals .i.f.) | | | Exports / 1 (f.o | Dispatches .b.) | | | Trade | Balance | |
|----------------------------------|-------|-------|------------------------|-----------|-------|------------------|--------------------|-----------|--------|--------|---------|-----------|
| Country | Jan | uary | January | - January | Jar | uary | January | - January | Jan | uary | January | - January |
| | 2015 | 2016 | 2015 | 2016 | 2015 | 2016 | 2015 | 2016 | 2015 | 2016 | 2015 | 2016 |
| CU Cuba | 1.629 | 3.664 | 1.629 | 3.664 | - | - | - | - | -1.629 | -3.664 | -1.629 | -3.664 |
| CW Curacao | - | - | - | - | 14 | 10 | 14 | 10 | 14 | 10 | 14 | 10 |
| DM Dominica | - | - | - | - | - | - | - | - | - | - | - | - |
| DO Dominican Republic | 2 | 34 | 2 | 34 | 24 | - | 24 | - | 22 | -34 | 22 | -34 |
| SV El Salvador | - | - | - | - | - | - | - | - | - | - | - | - |
| GD Grenada | - | - | - | - | - | 11 | - | 11 | - | 11 | - | 11 |
| GT Guatemala | 12 | - | 12 | - | - | - | - | - | -12 | - | -12 | - |
| HT Haiti | - | - | - | - | 8 | - | 8 | - | 8 | - | 8 | - |
| HN Honduras | - | 8 | - | 8 | 1.145 | 504 | 1.145 | 504 | 1.145 | 496 | 1.145 | 496 |
| JM Jamaica | - | - | - | - | - | 19 | - | 19 | - | 19 | - | 19 |
| MX Mexico | 917 | 505 | 917 | 505 | - | 290 | - | 290 | -917 | -215 | -917 | -215 |
| MS Montserrat | - | - | - | - | - | - | - | - | - | - | - | - |
| NI Nicaragua | 4 | 4 | 4 | 4 | - | - | - | - | -4 | -4 | -4 | -4 |
| PA Panama | - | - | - | - | - | 3 | - | 3 | - | 3 | - | 3 |
| BL Saint Barthelemy | - | - | - | - | - | - | - | - | - | - | - | - |
| SX Sint Maarten (Dutch part) | - | - | - | - | 10 | 10 | 10 | 10 | 10 | 10 | 10 | 10 |
| KN St Kitts and Nevis | - | - | - | - | - | 10 | - | 10 | - | 10 | - | 10 |
| LC St Lucia | - | - | - | - | - | - | - | - | - | - | - | - |
| VC St Vincent and the Grenadines | - | - | - | - | 9 | - | 9 | - | 9 | - | 9 | - |
| TT Trinidad and Tobago | - | - | - | - | - | 2 | - | 2 | - | 2 | - | 2 |
| TC Turks and Caicos Islands | - | - | - | - | - | - | - | - | - | - | - | - |
| VG Virgin Islands (British) | - | - | - | - | - | - | - | - | - | - | - | - |
| VI Virgin Islands (US) | - | - | - | - | - | - | - | - | - | - | - | - |
| SOUTH AMERICA | 5.496 | 1.603 | 5.496 | 1.603 | 486 | 86 | 486 | 86 | -5.010 | -1.517 | -5.010 | -1.517 |
| AR Argentina | 2.744 | 266 | 2.744 | 266 | 2 | 48 | 2 | 48 | -2.742 | -218 | -2.742 | -218 |
| BO Bolivia | - | - | - | - | - | - | - | - | - | - | - | - |
| BR Brazil | 2.482 | 1.123 | 2.482 | 1.123 | - | 4 | - | 4 | -2.482 | -1.119 | -2.482 | -1.119 |

| Country | | - | ts / Arrivals :.i.f.) | | | - | Dispatches o.b.) | | | Trade | Balance | |
|--------------------------------------|--------|--------|--------------------------|-----------|--------|--------|---------------------|-----------|---------|-------|---------|-----------|
| Country | Jai | nuary | January | - January | Ja | nuary | January | - January | Janu | ıary | January | - January |
| | 2015 | 2016 | 2015 | 2016 | 2015 | 2016 | 2015 | 2016 | 2015 | 2016 | 2015 | 2016 |
| CL Chile | 82 | 53 | 82 | 53 | 65 | 24 | 65 | 24 | -16 | -29 | -16 | -29 |
| CO Colombia | 9 | 28 | 9 | 28 | - | - | - | - | -9 | -27 | -9 | -27 |
| EC Ecuador | 135 | 60 | 135 | 60 | 2 | - | 2 | - | -133 | -60 | -133 | -60 |
| FK Falkland Islands | - | - | - | - | - | - | - | - | - | - | - | - |
| GY Guyana | - | - | - | - | - | - | - | - | - | - | - | - |
| PY Paraguay | - | - | - | - | 387 | - | 387 | - | 387 | - | 387 | - |
| PE Peru | 44 | 32 | 44 | 32 | - | 10 | - | 10 | -44 | -22 | -44 | -22 |
| SR Suriname | - | - | - | - | - | - | - | - | - | - | - | - |
| UY Uruguay | - | 41 | - | 41 | 29 | - | 29 | - | 29 | -41 | 29 | -41 |
| VE Venezuela | - | - | - | - | - | - | - | - | - | - | - | - |
| NEAR AND MIDDLE EASTERN COUNTRIES | 21.408 | 12.995 | 21.408 | 12.995 | 15.182 | 16.690 | 15.182 | 16.690 | -6.226 | 3.695 | -6.226 | 3.695 |
| AM Armenia | - | - | - | - | 43 | 47 | 43 | 47 | 43 | 47 | 43 | 47 |
| AZ Azerbaijan | 1 | - | 1 | - | 4 | 49 | 4 | 49 | 3 | 49 | 3 | 49 |
| BH Bahrain | 36 | 20 | 36 | 20 | 395 | 358 | 395 | 358 | 359 | 338 | 359 | 338 |
| GE Georgia | - | 11 | - | 11 | 60 | 34 | 60 | 34 | 60 | 23 | 60 | 23 |
| IR Iran | 106 | 94 | 106 | 94 | 185 | 184 | 185 | 184 | 79 | 90 | 79 | 90 |
| IQ Iraq | - | - | - | - | 289 | 315 | 289 | 315 | 289 | 314 | 289 | 314 |
| IL Israel | 18.281 | 9.515 | 18.281 | 9.515 | 6.701 | 9.098 | 6.701 | 9.098 | -11.580 | -417 | -11.580 | -417 |
| JO Jordan | 86 | 29 | 86 | 29 | 571 | 608 | 571 | 608 | 485 | 579 | 485 | 579 |
| KW Kuwait | 62 | 236 | 62 | 236 | 290 | 695 | 290 | 695 | 228 | 459 | 228 | 459 |
| LB Lebanon | 661 | 546 | 661 | 546 | 3.095 | 1.706 | 3.095 | 1.706 | 2.434 | 1.160 | 2.434 | 1.160 |
| PS Occupied Palestinian Territory | - | - | - | - | - | - | - | - | - | - | - | - |
| OM Oman | 43 | - | 43 | - | 245 | 292 | 245 | 292 | 202 | 292 | 202 | 292 |
| QA Qatar | 87 | 93 | 87 | 93 | 289 | 365 | 289 | 365 | 202 | 272 | 202 | 272 |
| SA Saudi Arabia | 571 | 797 | 571 | 797 | 871 | 1.515 | 871 | 1.515 | 301 | 718 | 301 | 718 |
| SY Syria | 18 | 3 | 18 | 3 | 54 | - | 54 | _ | 36 | -3 | 36 | -3 |

| | S | | - | ts / Arrivals | | | Exports / 1 | Dispatches .b.) | | | Trade | Balance | |
|-----|----------------------|--------|--------|---------------|-----------|-------|---------------------------------|--------------------|-------|---------|-----------|---------|---------|
| • | Country | Jai | nuary | January | - January | Jar | January January January January | | uary | January | - January | | |
| | | 2015 | 2016 | 2015 | 2016 | 2015 | 2016 | 2015 | 2016 | 2015 | 2016 | 2015 | 2016 |
| AE | United Arab Emirates | 1.457 | 1.649 | 1.457 | 1.649 | 2.059 | 1.406 | 2.059 | 1.406 | 602 | -243 | 602 | -243 |
| YE | Yemen | - | - | - | - | 31 | 16 | 31 | 16 | 31 | 16 | 31 | 16 |
| OTI | HER ASIAN COUNTRIES | 38.820 | 37.082 | 38.820 | 37.082 | 9.110 | 9.107 | 9.110 | 9.107 | -29.709 | -27.975 | -29.709 | -27.975 |
| AF | Afghanistan | - | - | - | - | - | - | - | - | - | - | - | - |
| BD | Bangladesh | 162 | 239 | 162 | 239 | 94 | 64 | 94 | 64 | -68 | -175 | -68 | -175 |
| BT | Bhutan | - | - | - | - | - | - | - | - | - | - | - | - |
| BN | Brunei | - | - | - | - | - | 11 | - | 11 | - | 11 | - | 11 |
| KH | Cambodia | 33 | - | 33 | - | 219 | 19 | 219 | 19 | 186 | 19 | 186 | 19 |
| CN | China | 19.503 | 17.131 | 19.503 | 17.131 | 2.246 | 2.525 | 2.246 | 2.525 | -17.257 | -14.606 | -17.257 | -14.606 |
| TL | East Timor | - | - | - | - | - | 20 | - | 20 | - | 20 | - | 20 |
| HK | Hong Kong | 2.440 | 1.094 | 2.440 | 1.094 | 698 | 1.104 | 698 | 1.104 | -1.742 | 10 | -1.742 | 10 |
| IN | India | 4.306 | 4.431 | 4.306 | 4.431 | 765 | 627 | 765 | 627 | -3.541 | -3.805 | -3.541 | -3.805 |
| ID | Indonesia | 1.178 | 1.791 | 1.178 | 1.791 | 431 | 140 | 431 | 140 | -747 | -1.651 | -747 | -1.651 |
| JP | Japan | 2.809 | 3.806 | 2.809 | 3.806 | 129 | 20 | 129 | 20 | -2.680 | -3.786 | -2.680 | -3.786 |
| KZ | Kazakhstan | 912 | - | 912 | - | 243 | - | 243 | - | -669 | - | -669 | - |
| KP | Korea(North) | - | - | - | - | 22 | 22 | 22 | 22 | 22 | 21 | 22 | 21 |
| KR | Korea(South) | 1.460 | 1.256 | 1.460 | 1.256 | 306 | 501 | 306 | 501 | -1.154 | -756 | -1.154 | -756 |
| KG | Kyrgyzstan | - | - | - | - | - | - | - | - | - | - | - | - |
| LA | Laos | - | - | - | - | - | - | - | - | - | - | - | - |
| MO | Macao | 1 | - | 1 | - | - | 5 | - | 5 | - | 5 | - | 5 |
| MY | Malaysia | 934 | 666 | 934 | 666 | 800 | 759 | 800 | 759 | -134 | 93 | -134 | 93 |
| MV | Maldives | - | - | - | - | 203 | 44 | 203 | 44 | 203 | 44 | 203 | 44 |
| MN | Mongolia | - | - | - | - | - | 11 | - | 11 | - | 11 | - | 11 |
| MM | Myanmar (Burma) | 21 | - | 21 | - | 17 | 55 | 17 | 55 | -4 | 55 | -4 | 55 |
| NP | Nepal | - | - | - | - | 4 | 15 | 4 | 15 | 4 | 14 | 4 | 14 |
| PK | Pakistan | 256 | 286 | 256 | 286 | 84 | 235 | 84 | 235 | -173 | -51 | -173 | -51 |
| PH | Philippines | 68 | 157 | 68 | 157 | 169 | 137 | 169 | 137 | 101 | -21 | 101 | -21 |

| C | ountry | Imports / Arrivals (c.i.f.) | | | | Exports / Dispatches (f.o.b.) | | | | Trade Balance | | | |
|------|--|-----------------------------|-------|-------------------|-------|-------------------------------|-------|-------------------|-------|---------------|--------|-------------------|--------|
| С, | ouncry | January | | January - January | | January | | January - January | | January | | January - January | |
| | | 2015 | 2016 | 2015 | 2016 | 2015 | 2016 | 2015 | 2016 | 2015 | 2016 | 2015 | 2016 |
| SG | Singapore | 721 | 645 | 721 | 645 | 995 | 752 | 995 | 752 | 274 | 106 | 274 | 106 |
| LK | Sri Lanka | 103 | 96 | 103 | 96 | 78 | 178 | 78 | 178 | -25 | 82 | -25 | 82 |
| TW | Taiwan | 1.431 | 1.646 | 1.431 | 1.646 | 186 | 244 | 186 | 244 | -1.244 | -1.402 | -1.244 | -1.402 |
| TJ | Tajikistan | - | - | - | - | - | - | - | - | - | - | - | - |
| TH | Thailand | 1.534 | 1.097 | 1.534 | 1.097 | 410 | 236 | 410 | 236 | -1.124 | -861 | -1.124 | -861 |
| TM | Turkmenistan | - | - | - | - | - | - | - | - | - | - | - | - |
| UZ | Uzbekistan | - | - | - | - | - | 3 | - | 3 | - | 3 | - | 3 |
| VN | Viet-Nam | 949 | 2.740 | 949 | 2.740 | 1.011 | 1.382 | 1.011 | 1.382 | 62 | -1.359 | 62 | -1.359 |
| AUST | TRALIA AND NEW ZEALAND | 372 | 576 | 372 | 576 | 1.491 | 1.594 | 1.491 | 1.594 | 1.119 | 1.018 | 1.119 | 1.018 |
| AU | Australia | 212 | 123 | 212 | 123 | 1.337 | 1.558 | 1.337 | 1.558 | 1.124 | 1.435 | 1.124 | 1.435 |
| CX | Christmas Island | - | - | - | - | - | - | - | - | - | - | - | - |
| CC | Cocos Islands(Keeling Islands) | - | - | - | - | - | - | - | - | - | - | - | - |
| CK | Cook Islands | - | - | - | - | - | - | - | - | - | - | - | - |
| HM | Heard Island and Mc-Donald Islands | - | - | - | - | - | - | - | - | - | - | - | - |
| NZ | New Zealand | 159 | 453 | 159 | 453 | 154 | 36 | 154 | 36 | -5 | -417 | -5 | -417 |
| NU | Niue | - | - | - | - | - | - | - | - | - | - | - | - |
| NF | Norfolk Island | - | - | - | - | - | - | - | - | - | - | - | - |
| TK | Tokelau | - | - | - | - | - | - | - | - | - | - | - | - |
| | ER COUNTRIES OF OCEANIA POLAR REGIONS | - | - | - | - | 9 | - | 9 | - | 9 | - | 9 | - |
| AS | American Samoa | - | - | - | _ | - | - | - | _ | - | - | - | _ |
| AQ | Antarctica | - | - | - | - | - | _ | - | _ | _ | - | - | _ |
| BV | Bouvet Island | - | - | - | - | - | _ | - | _ | - | - | - | _ |
| FJ | Fiji | - | - | - | - | - | _ | - | _ | _ | - | - | _ |
| PF | French Polynesia | - | - | - | - | - | _ | - | _ | _ | - | - | _ |
| TF | French Southern Territories | _ | _ | _ | _ | | _ | _ | | | | | _ |

| Country - | Imports / Arrivals (c.i.f.) | | | | Exports / Dispatches (f.o.b.) | | | | Trade Balance | | | | |
|--|-----------------------------|-------|---------|-------------------|-------------------------------|---------|--------|-------------------|---------------|---------|--------|-------------------|--|
| Country | January Ja | | January | January - January | | January | | January - January | | January | | January - January | |
| | 2015 | 2016 | 2015 | 2016 | 2015 | 2016 | 2015 | 2016 | 2015 | 2016 | 2015 | 2016 | |
| GU Guam | - | - | - | - | - | - | - | - | - | - | - | - | |
| KI Kiribati | - | - | - | - | - | - | - | - | - | - | - | - | |
| MH Marshall Islands | - | - | - | - | - | - | - | - | - | - | - | - | |
| FM Micronesia | - | - | - | - | - | - | - | - | - | - | - | - | |
| NR Nauru | - | - | - | - | - | - | - | - | - | - | - | - | |
| NC New Caledonia | - | - | - | - | - | - | - | - | - | - | - | - | |
| MP Northern Mariana Islands | - | - | - | - | - | - | - | - | - | - | - | - | |
| PW Palau | - | - | - | - | - | - | - | - | - | - | - | - | |
| PG Papua New Guinea | - | - | - | - | - | - | - | - | - | - | - | - | |
| PN Pitcairn | - | - | - | - | - | - | - | - | - | - | - | - | |
| WS Samoa | - | - | - | - | - | - | - | - | - | - | - | - | |
| SB Solomon Islands | - | - | - | - | - | - | - | - | - | - | - | - | |
| GS South Georgia and South Sandwich Island | - | - | - | - | - | - | - | - | - | - | - | - | |
| ΓO Tonga | - | - | - | - | - | - | - | - | - | - | - | - | |
| ΓV Tuvalu | - | - | - | - | - | - | - | - | - | - | - | - | |
| UM United States Minor Outlying Islands | - | - | - | - | - | - | - | - | - | - | - | - | |
| VU Vanuatu | - | - | - | - | 9 | - | 9 | - | 9 | - | 9 | - | |
| WF Wallis and Futuna | - | - | - | - | - | - | - | - | - | - | - | - | |
| COUNTRIES AND TERRITORIES N/S | 498 | 7.102 | 498 | 7.102 | 361 | 612 | 361 | 612 | -137 | -6.490 | -137 | -6.490 | |
| QU Countries and territories not specified | 498 | 7.102 | 498 | 7.102 | 361 | 612 | 361 | 612 | -137 | -6.490 | -137 | -6.490 | |
| STORES AND PROVISIONS | - | - | - | - | 10.658 | 10.826 | 10.658 | 10.826 | 10.658 | 10.826 | 10.658 | 10.826 | |
| QQ Stores and provisions | - | - | - | - | 10.658 | 10.826 | 10.658 | 10.826 | 10.658 | 10.826 | 10.658 | 10.826 | |
| HIGH SEAS | - | - | - | - | 38 | 4.594 | 38 | 4.594 | 38 | 4.594 | 38 | 4.594 | |
| QP High Seas | - | - | - | - | 38 | 4.594 | 38 | 4.594 | 38 | 4.594 | 38 | 4.594 | |

Note: Data are not strictly comparable since data prior to May 2004 of Intra-EU and Extra-EU trade on imports/arrivals were recorded by country of origin of the goods while on exports/dispatches by country of final destination whereas for data for May 2004 onwards for Intra-EU trade, arrivals are recorded by country of consignment and dispatches by country of dispatch.

Table 5: Trade classified by H.S Commodity Section, January - January 2016 and 2015

€000's

| | | | Imports | / Arrivals | | Exports / Dispatches (f.o.b.) | | | | | |
|------|--|---------|---------|------------|-----------|-------------------------------|---------|-------------------|---------|--|--|
| | TT 0, 0, 11 | | (c. | i.f.) | | | | | | | |
| | H.S. Section | January | | January | - January | Ja | nuary | January - January | | | |
| | | 2015 | 2016 | 2015 | 2016 | 2015 | 2016 | 2015 | 2016 | | |
| | TOTAL | 388.600 | 335.400 | 388.600 | 335.400 | 260.219 | 111.203 | 260.219 | 111.203 | | |
| I | Live animals; animal products | 11.520 | 10.144 | 11.520 | 10.144 | 10.049 | 12.491 | 10.049 | 12.491 | | |
| II | Vegetable products | 19.630 | 12.788 | 19.630 | 12.788 | 4.473 | 4.962 | 4.473 | 4.962 | | |
| Ш | Animal or vegetable fats and oils and their cleavage products;prepared edible fats; animal or vegetable waxes | 1.816 | 1.226 | 1.816 | 1.226 | 128 | 278 | 128 | 278 | | |
| IV | Prepared foodstuffs; beverages, spirits and vinegar; tobacco and manufactured tobacco substitutes | 41.852 | 41.066 | 41.852 | 41.066 | 7.841 | 7.270 | 7.841 | 7.270 | | |
| V | Mineral products | 120.248 | 64.675 | 120.248 | 64.675 | 28.787 | 26.427 | 28.787 | 26.427 | | |
| VI | Products of the chemical or allied industries | 44.515 | 46.188 | 44.515 | 46.188 | 22.432 | 26.225 | 22.432 | 26.225 | | |
| VII | Plastics and articles thereof; rubber and articles thereof | 12.112 | 13.147 | 12.112 | 13.147 | 883 | 1.255 | 883 | 1.255 | | |
| VIII | Raw hides and skins, leather, furskins and articles thereof; saddlery and harness; travel goods; handbags and similar containers; articles of animal gut (other than silk-worm gut) | 1.701 | 1.608 | 1.701 | 1.608 | 353 | 282 | 353 | 282 | | |
| IX | Wood and articles of wood; wood charcoal; cork and articles of cork; manufactures of straw, of esparto or of other plaiting materials; basketware and wickerwork | 3.026 | 3.483 | 3.026 | 3.483 | 8 | 365 | 8 | 365 | | |
| X | Pulp of wood or of other fibrous cellulosic material; recovered (waste and scrap) paper or paperboard; paper and paperboard and articles thereof | 7.034 | 6.992 | 7.034 | 6.992 | 405 | 466 | 405 | 466 | | |
| XI | Textiles and textile articles | 19.878 | 18.847 | 19.878 | 18.847 | 593 | 489 | 593 | 489 | | |

Note: The General trade system is applied.

Table 5: Trade classified by H.S Commodity Section, January - January 2016 and 2015 - continued

€000's

| | | | Imports | / Arrivals | | Exports / Dispatches (f.o.b.) | | | | | |
|-------|--|---------|---------|------------|-----------|-------------------------------|--------|-------------------|--------|--|--|
| | H.S. Section | | (c. | i.f.) | | | | | | | |
| | | January | | January | - January | Jai | nuary | January - January | | | |
| | | 2015 | 2016 | 2015 | 2016 | 2015 | 2016 | 2015 | 2016 | | |
| XII | Footwear, headgear, umbrellas, sun umbrellas, walking sticks, seat sticks, whips, riding crops and parts thereof; prepared feathers and articles made therewith; artificial flowers; articles of human hair | 3.746 | 3.729 | 3.746 | 3.729 | 279 | 400 | 279 | 400 | | |
| XIII | Articles of stone, plaster, cement, asbestos, mica or similar materials; ceramic products; glass and glassware | 6.139 | 5.229 | 6.139 | 5.229 | 24 | 214 | 24 | 214 | | |
| XIV | Natural or cultured pearls, precious or semi- precious stones, precious metals, metals clad with precious metal, and articles thereof; imitation jewellery;coins | 775 | 985 | 775 | 985 | 1.371 | 501 | 1.371 | 501 | | |
| XV | Base metal and articles of base metal | 16.460 | 12.974 | 16.460 | 12.974 | 4.309 | 3.211 | 4.309 | 3.211 | | |
| XVI | Machinery and mechanical appliances; electrical equipment; parts thereof; sound recorders and reproducers, television image and sound recorders and reproducters, and parts and accessories of such articles | 35.737 | 40.431 | 35.737 | 40.431 | 12.118 | 16.807 | 12.118 | 16.807 | | |
| XVII | Vehicles, aircraft, vessels and associated transport equipment | 21.466 | 31.784 | 21.466 | 31.784 | 160.978 | 3.743 | 160.978 | 3.743 | | |
| XVIII | Optical, photographic, cinematographic, measuring, checking, precision, medical or surgical instruments and apparatus; clocks and watches; musical instruments; parts and accessories thereof | 9.134 | 8.339 | 9.134 | 8.339 | 3.280 | 1.951 | 3.280 | 1.951 | | |
| XIX | Arms and ammunition; parts and accessories thereof | 671 | 250 | 671 | 250 | 227 | 522 | 227 | 522 | | |
| XX | Miscellaneous manufactured articles | 10.441 | 10.466 | 10.441 | 10.466 | 1.265 | 1.780 | 1.265 | 1.780 | | |
| XXI | Works of art, collectors' pieces and antiques | 33 | 56 | 33 | 56 | 7 | 319 | 7 | 319 | | |
| UNCL | ASSIFIED | 664 | 994 | 664 | 994 | 409 | 1.244 | 409 | 1.244 | | |

Note: The General trade system is applied.

Table 6: Imports/Arrivals by Economic Destination, January - January 2016 and 2015

| | | 20 | 016 | | 2015 | | | | | |
|--|---------|--------|-----------|---------|---------|--------|-----------|-----------|--|--|
| Economic Destination | Janu | ıary | January - | January | Janu | ıary | January - | - January | | |
| | €000's | % | €000's | % | €000's | % | €000's | % | | |
| GRAND TOTAL | 335.400 | 100,00 | 335.400 | 100,00 | 388.600 | 100,00 | 388.600 | 100,00 | | |
| CONSUMER GOODS | 129.710 | 38,67 | 129.710 | 38,67 | 122.947 | 31,64 | 122.947 | 31,64 | | |
| - Non-durable | 88.220 | 26,30 | 88.220 | 26,30 | 85.509 | 22,00 | 85.509 | 22,00 | | |
| (i) Food and beverages | 43.855 | 13,08 | 43.855 | 13,08 | 45.721 | 11,77 | 45.721 | 11,77 | | |
| (ii) Other (incl. tobacco) | 44.365 | 13,23 | 44.365 | 13,23 | 39.788 | 10,24 | 39.788 | 10,24 | | |
| - Semi-durable | 20.645 | 6,16 | 20.645 | 6,16 | 21.487 | 5,53 | 21.487 | 5,53 | | |
| - Durable | 20.845 | 6,21 | 20.845 | 6,21 | 15.951 | 4,10 | 15.951 | 4,10 | | |
| INTERMEDIATE INPUTS | 81.948 | 24,43 | 81.948 | 24,43 | 95.782 | 24,65 | 95.782 | 24,65 | | |
| - Agriculture | 7.232 | 2,16 | 7.232 | 2,16 | 8.042 | 2,07 | 8.042 | 2,07 | | |
| - Construction and mining | 10.680 | 3,18 | 10.680 | 3,18 | 13.842 | 3,56 | 13.842 | 3,56 | | |
| - Manufacturing | 51.832 | 15,45 | 51.832 | 15,45 | 61.953 | 15,94 | 61.953 | 15,94 | | |
| - Transport, storage and communication | 2.567 | 0,77 | 2.567 | 0,77 | 1.843 | 0,47 | 1.843 | 0,47 | | |
| - Other | 9.638 | 2,87 | 9.638 | 2,87 | 10.103 | 2,60 | 10.103 | 2,60 | | |
| CAPITAL GOODS | 21.620 | 6,45 | 21.620 | 6,45 | 22.661 | 5,83 | 22.661 | 5,83 | | |
| - Agriculture | 947 | 0,28 | 947 | 0,28 | 872 | 0,22 | 872 | 0,22 | | |
| - Construction and mining | 1.866 | 0,56 | 1.866 | 0,56 | 2.461 | 0,63 | 2.461 | 0,63 | | |
| - Manufacturing | 4.111 | 1,23 | 4.111 | 1,23 | 3.889 | 1,00 | 3.889 | 1,00 | | |
| - Transport, storage and communication | 3.844 | 1,15 | 3.844 | 1,15 | 3.052 | 0,79 | 3.052 | 0,79 | | |
| - Other | 10.852 | 3,24 | 10.852 | 3,24 | 12.387 | 3,19 | 12.387 | 3,19 | | |
| TRANSPORT EQUIPMENT AND PARTS THEREOF | 36.777 | 10,97 | 36.777 | 10,97 | 26.661 | 6,86 | 26.661 | 6,86 | | |
| - Passenger motor vehicles | 23.323 | 6,95 | 23.323 | 6,95 | 16.343 | 4,21 | 16.343 | 4,21 | | |
| - Motor vehicles for the transport of goods | 2.728 | 0,81 | 2.728 | 0,81 | 714 | 0,18 | 714 | 0,18 | | |
| - Special purpose lorries and vans | - | - | - | - | - | - | - | - | | |
| - Public-service type passenger motor vehicles | 1.488 | 0,44 | 1.488 | 0,44 | - | - | - | - | | |
| - Aircraft, helicopters, balloons and airships | - | - | - | - | - | - | - | - | | |
| - Motorcycles and bicycles | 298 | 0,09 | 298 | 0,09 | 291 | 0,07 | 291 | 0,07 | | |
| - Other transport equipment | 433 | 0,13 | 433 | 0,13 | 932 | 0,24 | 932 | 0,24 | | |
| - Parts for transport equipment | 8.508 | 2,54 | 8.508 | 2,54 | 8.381 | 2,16 | 8.381 | 2,16 | | |
| FUELS AND LUBRICANTS | 64.350 | 19,19 | 64.350 | 19,19 | 119.853 | 30,84 | 119.853 | 30,84 | | |
| UNCLASSIFIED | 994 | 0,30 | 994 | 0,30 | 697 | 0,18 | 697 | 0,18 | | |

Table 7: Imports/Arrivals destined for home use by Economic Destination, January - January 2016 and 2015

| | | 20 | 016 | | 2015 | | | |
|--|---------|--------|-----------|---------|---------|--------|-----------|-----------|
| Economic Destination | Janu | ıary | January - | January | Janu | ary | January - | - January |
| | €000's | % | €000's | % | €000's | % | €000's | % |
| GRAND TOTAL | 294.037 | 100,00 | 294.037 | 100,00 | 326.293 | 100,00 | 326.293 | 100,00 |
| CONSUMER GOODS | 114.892 | 39,07 | 114.892 | 39,07 | 116.908 | 35,83 | 116.908 | 35,83 |
| - Non-durable | 77.476 | 26,35 | 77.476 | 26,35 | 80.378 | 24,63 | 80.378 | 24,63 |
| (i) Food and beverages | 40.879 | 13,90 | 40.879 | 13,90 | 44.506 | 13,64 | 44.506 | 13,64 |
| (ii) Other (incl. tobacco) | 36.597 | 12,45 | 36.597 | 12,45 | 35.872 | 10,99 | 35.872 | 10,99 |
| - Semi-durable | 19.767 | 6,72 | 19.767 | 6,72 | 21.169 | 6,49 | 21.169 | 6,49 |
| - Durable | 17.649 | 6,00 | 17.649 | 6,00 | 15.360 | 4,71 | 15.360 | 4,71 |
| INTERMEDIATE INPUTS | 78.140 | 26,58 | 78.140 | 26,58 | 92.432 | 28,33 | 92.432 | 28,33 |
| - Agriculture | 7.072 | 2,40 | 7.072 | 2,40 | 7.948 | 2,44 | 7.948 | 2,44 |
| - Construction and mining | 10.641 | 3,62 | 10.641 | 3,62 | 13.600 | 4,17 | 13.600 | 4,17 |
| - Manufacturing | 48.649 | 16,55 | 48.649 | 16,55 | 59.425 | 18,21 | 59.425 | 18,21 |
| - Transport, storage and communication | 2.506 | 0,85 | 2.506 | 0,85 | 1.801 | 0,55 | 1.801 | 0,55 |
| - Other | 9.273 | 3,15 | 9.273 | 3,15 | 9.658 | 2,96 | 9.658 | 2,96 |
| CAPITAL GOODS | 19.650 | 6,68 | 19.650 | 6,68 | 20.389 | 6,25 | 20.389 | 6,25 |
| - Agriculture | 923 | 0,31 | 923 | 0,31 | 850 | 0,26 | 850 | 0,26 |
| - Construction and mining | 1.555 | 0,53 | 1.555 | 0,53 | 2.156 | 0,66 | 2.156 | 0,66 |
| - Manufacturing | 3.668 | 1,25 | 3.668 | 1,25 | 3.696 | 1,13 | 3.696 | 1,13 |
| - Transport, storage and communication | 3.477 | 1,18 | 3.477 | 1,18 | 2.866 | 0,88 | 2.866 | 0,88 |
| - Other | 10.026 | 3,41 | 10.026 | 3,41 | 10.821 | 3,32 | 10.821 | 3,32 |
| TRANSPORT EQUIPMENT AND PARTS THEREOF | 30.898 | 10,51 | 30.898 | 10,51 | 27.558 | 8,45 | 27.558 | 8,45 |
| - Passenger motor vehicles | 17.577 | 5,98 | 17.577 | 5,98 | 17.364 | 5,32 | 17.364 | 5,32 |
| - Motor vehicles for the transport of goods | 2.801 | 0,95 | 2.801 | 0,95 | 686 | 0,21 | 686 | 0,21 |
| - Special purpose lorries and vans | - | - | - | - | - | - | - | - |
| - Public-service type passenger motor vehicles | 1.488 | 0,51 | 1.488 | 0,51 | - | - | - | - |
| - Aircraft, helicopters, balloons and airships | - | - | - | - | - | - | - | - |
| - Motorcycles and bicycles | 220 | 0,07 | 220 | 0,07 | 280 | 0,09 | 280 | 0,09 |
| - Other transport equipment | 431 | 0,15 | 431 | 0,15 | 933 | 0,29 | 933 | 0,29 |
| - Parts for transport equipment | 8.382 | 2,85 | 8.382 | 2,85 | 8.295 | 2,54 | 8.295 | 2,54 |
| FUELS AND LUBRICANTS | 49.462 | 16,82 | 49.462 | 16,82 | 68.335 | 20,94 | 68.335 | 20,94 |
| UNCLASSIFIED | 994 | 0,34 | 994 | 0,34 | 671 | 0,21 | 671 | 0,21 |

Table 8: Exports/Dispatches of domestically produced goods, excluding stores and provisions, by Broad Economic Sector, January - January 2016 and 2015

| | | 20 |)16 | | | 2015 | | | |
|--|--------|--------|-----------|-----------|--------|--------|-----------|-----------|--|
| Economic Sector | Janı | ıary | January - | - January | Janu | ıary | January - | - January | |
| | €000's | % | €000's | % | €000's | % | €000's | % | |
| GRAND TOTAL | 61.075 | 100,00 | 61.075 | 100,00 | 63.063 | 100,00 | 63.063 | 100,00 | |
| AGRICULTURAL PRODUCTS (RAW) | 7.251 | 11,87 | 7.251 | 11,87 | 5.769 | 9,15 | 5.769 | 9,15 | |
| Live trees, bulbs, cut flowers | 20 | 0,03 | 20 | 0,03 | 17 | 0,03 | 17 | 0,03 | |
| Potatoes | 2.479 | 4,06 | 2.479 | 4,06 | 1.486 | 2,36 | 1.486 | 2,36 | |
| Other vegetables fresh, frozen or dried | 609 | 1,00 | 609 | 1,00 | 556 | 0,88 | 556 | 0,88 | |
| Citrus fruit | 981 | 1,61 | 981 | 1,61 | 1.408 | 2,23 | 1.408 | 2,23 | |
| Grapes, fresh | - | - | - | - | 1 | - | 1 | - | |
| Fish (Live, fresh, chilled or frozen) | 2.443 | 4,00 | 2.443 | 4,00 | 1.480 | 2,35 | 1.480 | 2,35 | |
| Live animals | 538 | 0,88 | 538 | 0,88 | 677 | 1,07 | 677 | 1,07 | |
| Plants of a kind used in perfumery, pharmacy, insecticidal, fungicidal, etc. | 67 | 0,11 | 67 | 0,11 | 47 | 0,07 | 47 | 0,07 | |
| Other fruits, fresh, frozen or dried | 113 | 0,19 | 113 | 0,19 | 42 | 0,07 | 42 | 0,07 | |
| All others | 1 | - | 1 | - | 55 | 0,09 | 55 | 0,09 | |
| MINERALS | 415 | 0,68 | 415 | 0,68 | 533 | 0,85 | 533 | 0,85 | |
| Bentonite (excl. activated) | 400 | 0,65 | 400 | 0,65 | 533 | 0,85 | 533 | 0,85 | |
| All other | 15 | 0,02 | 15 | 0,02 | - | - | - | - | |
| INDUSTRIAL PRODUCTS OF AGRICULTURAL ORIGIN | 13.067 | 21,40 | 13.067 | 21,40 | 11.184 | 17,73 | 11.184 | 17,73 | |
| Meat | 158 | 0,26 | 158 | 0,26 | 176 | 0,28 | 176 | 0,28 | |
| Halloumi cheese | 8.956 | 14,66 | 8.956 | 14,66 | 7.321 | 11,61 | 7.321 | 11,61 | |
| Cheese (excl. halloumi) | 50 | 0,08 | 50 | 0,08 | 88 | 0,14 | 88 | 0,14 | |
| Honey | - | - | - | - | - | - | - | - | |
| Locust beans (incl. seeds) | 140 | 0,23 | 140 | 0,23 | 308 | 0,49 | 308 | 0,49 | |
| Fruit preserved | 228 | 0,37 | 228 | 0,37 | 178 | 0,28 | 178 | 0,28 | |
| Fruit and vegetable juices | 2.257 | 3,69 | 2.257 | 3,69 | 1.555 | 2,47 | 1.555 | 2,47 | |
| Beer | 8 | 0,01 | 8 | 0,01 | 169 | 0,27 | 169 | 0,27 | |
| Wines | 36 | 0,06 | 36 | 0,06 | 97 | 0,15 | 97 | 0,15 | |
| Alcoholic beverages (excl. beer and wines) | 54 | 0,09 | 54 | 0,09 | 99 | 0,16 | 99 | 0,16 | |
| Raw hides and skins | 212 | 0,35 | 212 | 0,35 | 218 | 0,35 | 218 | 0,35 | |
| Milk and cream, not concentrated nor containing added sugar | 223 | 0,36 | 223 | 0,36 | 201 | 0,32 | 201 | 0,32 | |

Table 8: Exports/Dispatches of domestically produced goods, excluding stores and provisions, by Broad Economic Sector, January - January 2016 and 2015 - continued

| | | 20 | 016 | | | 2015 | | | |
|--|--------|-------|-----------|---------|--------|-------|-----------|---------|--|
| Economic Sector | Janu | ary | January - | January | Janu | ıary | January - | January | |
| | €000's | % | €000's | % | €000's | % | €000's | % | |
| Guts, bladders and stomachs of animals | 106 | 0,17 | 106 | 0,17 | 95 | 0,15 | 95 | 0,15 | |
| Wheat, meslin and cereal flour | 339 | 0,56 | 339 | 0,56 | 394 | 0,62 | 394 | 0,62 | |
| Non-alcoholic beverages containing added sugar or flavoured | 69 | 0,11 | 69 | 0,11 | 184 | 0,29 | 184 | 0,29 | |
| Olive oil and its fractions, whether or not refined, not chemically modified | 48 | 0,08 | 48 | 0,08 | 32 | 0,05 | 32 | 0,05 | |
| All other | 185 | 0,30 | 185 | 0,30 | 70 | 0,11 | 70 | 0,11 | |
| INDUSTRIAL PRODUCTS OF MINERAL ORIGIN | 7.017 | 11,49 | 7.017 | 11,49 | 13.195 | 20,92 | 13.195 | 20,92 | |
| Activated natural mineral prod.(Bentonite) | 123 | 0,20 | 123 | 0,20 | 116 | 0,18 | 116 | 0,18 | |
| Cathodes of refined copper | 537 | 0,88 | 537 | 0,88 | 655 | 1,04 | 655 | 1,04 | |
| Salt suitable for human consumption | 353 | 0,58 | 353 | 0,58 | 214 | 0,34 | 214 | 0,34 | |
| "Gypsum; Anhydrite" | 432 | 0,71 | 432 | 0,71 | 474 | 0,75 | 474 | 0,75 | |
| Mineral Fuels & Oils | 5.454 | 8,93 | 5.454 | 8,93 | 11.602 | 18,40 | 11.602 | 18,40 | |
| All others | 118 | 0,19 | 118 | 0,19 | 135 | 0,21 | 135 | 0,21 | |
| INDUSTRIAL PRODUCTS OF MANUFACTURING ORIGIN | 33.127 | 54,24 | 33.127 | 54,24 | 32.218 | 51,09 | 32.218 | 51,09 | |
| Coffee, roasted | 53 | 0,09 | 53 | 0,09 | 3 | - | 3 | - | |
| Animal or vegetable fats and oils (excl. olive oil) | 226 | 0,37 | 226 | 0,37 | 95 | 0,15 | 95 | 0,15 | |
| Food preparations based on meat (prepared or preserved meat) | 35 | 0,06 | 35 | 0,06 | 30 | 0,05 | 30 | 0,05 | |
| Ice cream and other edible ice | - | - | - | - | - | - | - | - | |
| Sugar and Chocolate confectionery | 3 | 0,01 | 3 | 0,01 | 4 | 0,01 | 4 | 0,01 | |
| Bread | 32 | 0,05 | 32 | 0,05 | - | - | - | - | |
| Biscuits, waffles, wafers and other bakers wares | 53 | 0,09 | 53 | 0,09 | 72 | 0,11 | 72 | 0,11 | |
| Cigarettes | - | - | - | - | 502 | 0,80 | 502 | 0,80 | |
| Cement | 5.232 | 8,57 | 5.232 | 8,57 | 5.515 | 8,74 | 5.515 | 8,74 | |
| Pharmaceutical products | 15.869 | 25,98 | 15.869 | 25,98 | 14.278 | 22,64 | 14.278 | 22,64 | |
| Paints and varnishes | 178 | 0,29 | 178 | 0,29 | 63 | 0,10 | 63 | 0,10 | |
| Essential oils, perfumery and cosmetics | 297 | 0,49 | 297 | 0,49 | 122 | 0,19 | 122 | 0,19 | |
| Soap, washing preparations | 112 | 0,18 | 112 | 0,18 | 16 | 0,03 | 16 | 0,03 | |
| Insecticides | - | - | - | - | _ | _ | _ | _ | |

Table 8: Exports/Dispatches of domestically produced goods, excluding stores and provisions, by Broad Economic Sector, January - January 2016 and 2015 - continued

| | | 20 | 016 | | | 201 | 15 | |
|--|--------|------|-----------|---------|--------|------|-----------|---------|
| Economic Sector | Janua | ary | January - | January | Janua | ary | January - | January |
| | €000's | % | €000's | % | €000's | % | €000's | % |
| Tubes, pipes, sheets of plastics | 961 | 1,57 | 961 | 1,57 | 672 | 1,07 | 672 | 1,07 |
| Plastic articles for packing goods | 136 | 0,22 | 136 | 0,22 | 73 | 0,11 | 73 | 0,11 |
| Builders ware of plastic | 26 | 0,04 | 26 | 0,04 | 30 | 0,05 | 30 | 0,05 |
| Articles of paper or of paperboard | 47 | 0,08 | 47 | 0,08 | 14 | 0,02 | 14 | 0,02 |
| Printed material | 1 | - | 1 | - | 2 | - | 2 | - |
| Clothing | 173 | 0,28 | 173 | 0,28 | 308 | 0,49 | 308 | 0,49 |
| Footwear | 25 | 0,04 | 25 | 0,04 | 1 | - | 1 | - |
| Articles of iron and steel | 556 | 0,91 | 556 | 0,91 | 112 | 0,18 | 112 | 0,18 |
| Aluminium bars, robs and profiles | 15 | 0,03 | 15 | 0,03 | - | - | - | - |
| Pumps for liquids | - | - | - | - | - | - | - | - |
| Brooms, brushes, mops etc. | 32 | 0,05 | 32 | 0,05 | 58 | 0,09 | 58 | 0,09 |
| Shotgun cartridges | 12 | 0,02 | 12 | 0,02 | 32 | 0,05 | 32 | 0,05 |
| Furniture | 148 | 0,24 | 148 | 0,24 | 185 | 0,29 | 185 | 0,29 |
| Lighting fixtures and fittings | 31 | 0,05 | 31 | 0,05 | 4 | 0,01 | 4 | 0,01 |
| Mattresses and Mattress supports | 32 | 0,05 | 32 | 0,05 | - | - | - | - |
| Jewellery, goldsmiths and silversmiths wares | 13 | 0,02 | 13 | 0,02 | 247 | 0,39 | 247 | 0,39 |
| Machinery for filling, closing, sealing, labelling | 33 | 0,05 | 33 | 0,05 | 124 | 0,20 | 124 | 0,20 |
| Refractory cements, mortars, concretes and similar compositions | 11 | 0,02 | 11 | 0,02 | 14 | 0,02 | 14 | 0,02 |
| Builders joinery and carpentry of wood (windows, doors and their frames) | 65 | 0,11 | 65 | 0,11 | - | - | - | - |
| Dextrins, starches, glues or adhesives | 44 | 0,07 | 44 | 0,07 | - | - | - | - |
| Records, tapes and other recorded media | 26 | 0,04 | 26 | 0,04 | 2 | - | 2 | - |
| Photosensitive semiconductor devices | 4 | 0,01 | 4 | 0,01 | 1 | - | 1 | - |
| Parts and accessories of motor vehicles | 7 | 0,01 | 7 | 0,01 | 14 | 0,02 | 14 | 0,02 |
| Yachts and other sports and pleasure boats | 112 | 0,18 | 112 | 0,18 | 110 | 0,17 | 110 | 0,17 |
| Animal feeding preparations | 562 | 0,92 | 562 | 0,92 | 270 | 0,43 | 270 | 0,43 |
| Uncooked or stuffed pasta | 21 | 0,03 | 21 | 0,03 | 27 | 0,04 | 27 | 0,04 |
| Waste and Scrap of paper, glass and metal (excl. precious metal) | 2.023 | 3,31 | 2.023 | 3,31 | 3.391 | 5,38 | 3.391 | 5,38 |
| Mixes and doughs for the preparation of baker wares | 40 | 0,07 | 40 | 0,07 | 37 | 0,06 | 37 | 0,06 |

Table 8: Exports/Dispatches of domestically produced goods, excluding stores and provisions, by Broad Economic Sector, January - January 2016 and 2015 - continued

| | | 20 | 016 | | | 2015 | | | |
|---|---------|------|---------|---------|---------|------|-------------------|------|--|
| Economic Sector | January | | January | January | January | | January - January | | |
| | €000's | % | €000's | % | €000's | % | €000's | % | |
| Bulgur Wheat | 29 | 0,05 | 29 | 0,05 | 51 | 0,08 | 51 | 0,08 | |
| Mixtures of odoriferous substances of the kind used in the industries | 16 | 0,03 | 16 | 0,03 | - | - | - | - | |
| Diagnostic or Laboratory reagents | 67 | 0,11 | 67 | 0,11 | 136 | 0,21 | 136 | 0,21 | |
| Gold (unwrought, semi-manufactured, powder form) | 372 | 0,61 | 372 | 0,61 | 672 | 1,06 | 672 | 1,06 | |
| Filtering or purifying machinery for liquids and gases | 519 | 0,85 | 519 | 0,85 | 483 | 0,77 | 483 | 0,77 | |
| Fire extinguishers | 880 | 1,44 | 880 | 1,44 | 524 | 0,83 | 524 | 0,83 | |
| Telecommunications equipment | 2.043 | 3,34 | 2.043 | 3,34 | 3.152 | 5,00 | 3.152 | 5,00 | |
| All others | 1.955 | 3,20 | 1.955 | 3,20 | 771 | 1,22 | 771 | 1,22 | |
| UNCLASSIFIED | 199 | 0,33 | 199 | 0,33 | 163 | 0,26 | 163 | 0,26 | |

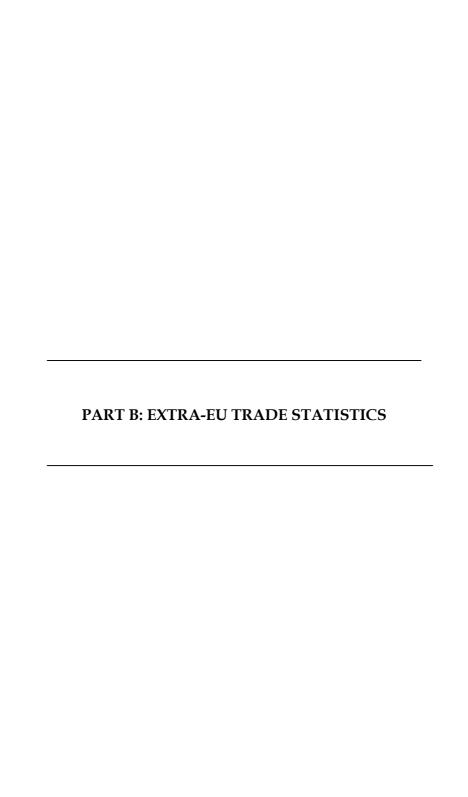


Table 1: Extra-EU trade by country, January 2016

| Γable 1 | : Extra-EU trade by country, January 2016 | | | SPECIAL T | RADE SYS |
|------------------|--|---------|---------|-----------|----------|
| | | Im | ports | Exp | orts |
| Con | intry | (0 | e.i.f.) | (f.o | o.b.) |
| Cou | mu y | €000's | 0/0 | €000's | % |
| ГОТАL | , | 72.271 | 100,00 | 55.699 | 100,00 |
| THER | R EUROPEAN COUNTRIES/TERRITORIES | 14.611 | 20,22 | 4.786 | 8,59 |
| | Ibania | - | - | 54 | 0,10 |
| | ndorra | _ | _ | - | - |
| | elarus | 75 | 0,10 | 128 | 0,23 |
| | osnia and Herzegovina | - | - | 161 | 0,29 |
| | aroe Islands | - | - | - | - |
| K Fo | ormer Yugoslav Republic of Macedonia | 57 | 0,08 | 105 | 0,19 |
| | ibraltar | - | - | - | - |
| A H | oly See | - | - | - | - |
| Ic | eeland | 1 | - | 1 | - |
| K K | osovo (under UNSCR 1244) | - | - | 9 | 0,02 |
| Li | iechtenstein | 2 | - | - | - |
| D M | Ioldova | 20 | 0,03 | - | - |
| E M | Iontenegro | - | - | 1.694 | 3,04 |
| O N | forway | 3.520 | 4,87 | 290 | 0,52 |
| U R | ussia | 792 | 1,10 | 211 | 0,38 |
| M Sa | an Marino | - | - | - | - |
| S Se | erbia | 750 | 1,04 | 137 | 0,25 |
| H Sv | witzerland | 3.202 | 4,43 | 1.159 | 2,08 |
| R Ti | urkey | 2.656 | 3,67 | - | - |
| A U | Kraine | 3.536 | 4,89 | 835 | 1,50 |
| ORTH | I AFRICA | 1.886 | 2,61 | 7.554 | 13,56 |
| Z A | lgeria | 827 | 1,14 | 341 | 0,61 |
| C C | euta | - | - | - | - |
| 3 E ₂ | gypt | 988 | 1,37 | 868 | 1,56 |
| / L | ybia | - | - | 6.116 | 10,98 |
| L M | felilla | - | - | - | - |
| | forocco | 71 | 0,10 | 16 | 0,03 |
| | unisia | - | - | 213 | 0,38 |
| H W | Vestern Sahara | - | - | - | - |
| | R AFRICAN COUNTRIES | 840 | 1,16 | 2.150 | 3,86 |
| | ngola i | - | - | 1 | - |
| | enin | - 71 | - 0.10 | - | 0.20 |
| | otswana | 71 | 0,10 | 111 | 0,20 |
| | ritish Indian Ocean Territory urkina Faso | - | - | - | - |
| | urundi | - | - | - | - |
| | ameroon | 6 | 0,01 | 4 | 0,01 |
| | ape Verde | - | 0,01 | + | 0,01 |
| | entral African Republic | - | - - | - | - |
| | had | - - | - | - - | - |
| | omoros | - | - | - - | _ |
| | ongo | _ | - - | | - |
| | longo (Zaire) | - | - - | 2 | - |
| | otigo (zane) | - - | - - | 12 | 0,02 |
| | ijibouti | _ | - | - | - |
| | quatorial Guinea | | | _ | _ |

Note: Kosovo, as defined by the United Nations Security Council Resolution 1244 of 10 June 1999.

Table 1: Extra-EU trade by country, January 2016 - continued

| Table 1 | 1: Extra-EU trade by country, January 20 | SPECIAL TRADE SYST | | | | |
|---------|--|--------------------|----------|---------|--------|--|
| | | Imp | orts | Exports | | |
| Cor | intry | (c. | i.f.) | (f.o. | .b.) | |
| Cot | y | €000's | % | €000's | % | |
| ER E | ritrea | - | - | - | - | |
| ET E | thiopia | 2 | - | 447 | 0,80 | |
| A G | abon | - | - | 10 | 0,02 | |
| iM G | ambia | - | - | 9 | 0,02 | |
| Н С | ihana | 2 | - | 1 | - | |
| N G | duinea | - | - | - | - | |
| W G | duinea-Bissau | - | - | - | - | |
| E K | enya | 126 | 0,17 | 260 | 0,47 | |
| | esotho | - | - | - | - | |
| | iberia | - | - | 19 | 0,03 | |
| | 1adagascar | 29 | 0,04 | 9 | 0,02 | |
| | 1 alawi | - | - | - | - | |
| | 1 ali | - | - | - | - | |
| | Mauritania | - | - | - | - | |
| | Auritius | - | - | 98 | 0,18 | |
| | Mayotte | - | - | - | - | |
| | Mozambique | - | - | = | - | |
| | Jamibia | 218 | 0,30 | - | - 0.07 | |
| | liger | - | - | 37 | 0,07 | |
| | ligeria | 31 | 0,04 | 36 | 0,06 | |
| | wanda | - | - | - | - | |
| | aint Helena | - | - | - | - | |
| | ao Tome and Principe | - 04 | - 0.12 | - | - | |
| | enegal eychelles | 84 | 0,12 | 52 | - 0.00 | |
| | ierra Leone | - | - | 32 | 0,09 | |
| | omalia | _ | - | 159 | 0,28 | |
| | outh Africa | 251 | 0,35 | 390 | 0,70 | |
| | outh Sudan | 231 | - | 16 | 0,03 | |
| | udan | _ | _ | 346 | 0,62 | |
| | waziland | - | _ | - | - | |
| | anzania | - | <u>-</u> | 108 | 0,19 | |
| | ogo | - | - | 1 | - | |
| | Iganda | 21 | 0,03 | _ | _ | |
| | ambia | - | - | _ | _ | |
| | imbabwe | - | - | 26 | 0,05 | |
| ORTI | I AMERICA | 3.423 | 4,74 | 900 | 1,62 | |
| | 'anada | 335 | 0,46 | 131 | 0,24 | |
| | reenland | - | - | - | - | |
| | aint Pierre and Miquelon | - | - | - | _ | |
| | Inited States | 3.088 | 4,27 | 769 | 1,38 | |
| ENTR | AAL AMERICA AND CARIBBEAN | 570 | 0,79 | 860 | 1,54 | |
| I A | nguilla | - | - | - | _ | |
| | entigua and Barbuda | - | - | - | - | |
| | ruba | - | - | - | - | |
| | ahamas | - | - | - | - | |
| В В | arbados | - | - | - | - | |
| Z B | delize | - | - | - | - | |
| М В | ermuda | - | - | - | _ | |

Note: Kosovo, as defined by the United Nations Security Council Resolution 1244 of 10 June 1999.

BQ Bonaire, Sint Eustatious and Saba

Table 1: Extra-EU trade by country, January 2016 - continued

| Table 1: Extra-EU trade by country, January 2016 | | | SPECIAL TI | |
|--|--------|-------|------------|-------|
| | | oorts | - | orts |
| Country | (c. | i.f.) | (f.o | .b.) |
| | €000's | % | €000's | % |
| Y Cayman Islands | - | - | - | - |
| CR Costa Rica | 8 | 0,01 | - | - |
| U Cuba | 20 | 0,03 | - | - |
| W Curacao | - | - | 10 | 0,02 |
| M Dominica | - | - | - | - |
| O Dominican Republic | 34 | 0,05 | - | - |
| V El Salvador | - | - | - | - |
| D Grenada | - | - | 11 | 0,02 |
| T Guatemala | - | - | - | - |
| T Haiti | - | - | - | - |
| N Honduras | - | - | 504 | 0,90 |
| M Jamaica | 1 | - | 19 | 0,03 |
| IX Mexico | 507 | 0,70 | 290 | 0,52 |
| IS Montserrat | - | - | - | - |
| I Nicaragua | - | - | - | - |
| A Panama | - | - | 3 | 0,01 |
| L Saint Barthelemy | - | - | - | - |
| X Sint Maarten (Dutch part) | - | - | 10 | 0,02 |
| N St Kitts and Nevis | - | - | 10 | 0,02 |
| C St Lucia | - | - | - | - |
| C St Vincent and the Grenadines | - | - | - | - |
| Γ Trinidad and Tobago | - | - | 2 | - |
| Turks and Caicos Islands | - | - | - | - |
| G Virgin Islands (British) | - | - | - | - |
| I Virgin Islands (US) | - | - | - | - |
| OUTH AMERICA | 1.527 | 2,11 | 86 | 0,15 |
| R Argentina | 267 | 0,37 | 48 | 0,09 |
| O Bolivia | - | - | - | - |
| R Brazil | 1.081 | 1,50 | 4 | 0,01 |
| L Chile | 17 | 0,02 | 24 | 0,04 |
| O Colombia | 28 | 0,04 | - | - |
| C Ecuador | 60 | 0,08 | - | - |
| K Falkland Islands | - | - | - | - |
| Y Guyana | - | - | - | - |
| Y Paraguay | - | - | - | - |
| E Peru | 32 | 0,04 | 10 | 0,02 |
| R Suriname | - | - | - | - |
| Y Uruguay | 41 | 0,06 | - | - |
| E Venezuela | - | - | - | - |
| EAR AND MIDDLE EASTERN COUNTRIES | 12.300 | 17,02 | 15.039 | 27,00 |
| M Armenia | - | - | 47 | 0,08 |
| Z Azerbaijan | - | - | 49 | 0,09 |
| H Bahrain | 20 | 0,03 | 355 | 0,64 |
| E Georgia | 11 | 0,01 | 34 | 0,06 |
| Iran | 94 | 0,13 | 184 | 0,33 |
| Iraq | - | - | 315 | 0,57 |
| Israel | 9.192 | 12,72 | 8.973 | 16,11 |
|) Jordan | 30 | 0,04 | 591 | 1,06 |
| W Kuwait | 236 | 0,33 | 418 | 0,75 |
| B Lebanon | 548 | 0,76 | 819 | 1,47 |

Note: Kosovo, as defined by the United Nations Security Council Resolution 1244 of 10 June 1999.

Table 1: Extra-EU trade by country, January 2016 - continued

SPECIAL TRADE SYSTEM **Imports Exports** (c.i.f.) (f.o.b.) Country €000's **%** €000's **%** PS Occupied Palestinian Territory OM Oman 292 0.53 QA Oatar 93 0,13 365 0,66 SA Saudi Arabia 797 1,10 1.515 2,72 SY Svria 3 AE United Arab Emirates 1.276 1,77 1.067 1.92 YE Yemen 0,03 16 OTHER ASIAN COUNTRIES 35.858 49,62 8.626 15,49 AF Afghanistan BD Bangladesh 121 0,17 64 0,11 ВТ Bhutan BN Brunei 0,02 11 KH Cambodia 19 0,03 CN China 17 109 23,67 2.525 4,53 TL. East Timor 0,04 20 HK Hong Kong 1.072 1,48 1.030 1,85 ΙN India 4.351 6,02 627 1,12 ID Indonesia 1.775 2,46 140 0,25 JP Japan 3.314 4,59 20 0,04 ΚZ Kazakhstan KP Korea(North) 22 0,04 KR Korea(South) 1.225 1,70 501 0,90 KG Kyrgyzstan LA Laos MO 5 0,01 MYMalaysia 652 0,90 759 1,36 MVMaldives 44 0,08 MN Mongolia 11 0,02 MMMyanmar (Burma) 55 0,10 NP Nepal 15 0,03 PK 0,26 0,42 Pakistan 186 235 PH 0,22 0,25 Philippines 157 137 0,76 SG Singapore 645 0,89 423 LK Sri Lanka 96 0,13 178 0,32 TW Taiwan 1.649 2,28 166 0,30 TJ Tajikistan Thailand 0,42 TH 1.126 1,56 236 TM Turkmenistan UZ Uzbekistan 3 0.01 VN Viet-Nam 2.377 3,29 1.382 2,48 AUSTRALIA AND NEW ZEALAND 600 0,83 1.537 2,76 AU Australia 131 0,18 1.501 2,70 CX Christmas Island CC Cocos Islands(Keeling Islands) CK Cook Islands НМ Heard Island and Mc-Donald Islands New Zealand NZ. 470 0,65 36 0.06 NU Nine Norfolk Island NF TK Tokelau

Note: Kosovo, as defined by the United Nations Security Council Resolution 1244 of 10 June 1999.

Table 1: Extra-EU trade by country, January 2016 - continued

SPECIAL TRADE SYSTEM

| Tab | ole 1: Extra-EU trade by country, January 2016 - | continuea | | SPECIAL TRADE SYSTE | | |
|-----|--|-----------|-------|---------------------|-------|--|
| | | Imp | oorts | Exports | | |
| (| Country | (c. | i.f.) | (f.o | .b.) | |
| | sount y | €000's | % | €000's | % | |
| ОТН | HER COUNTRIES OF OCEANIA AND POLAR | - | - | - | - | |
| AS | American Samoa | - | - | - | - | |
| AQ | Antarctica | - | - | - | - | |
| BV | Bouvet Island | - | - | - | - | |
| FJ | Fiji | - | - | - | - | |
| PF | French Polynesia | - | - | - | - | |
| TF | French Southern Territories | - | - | - | - | |
| GU | Guam | - | - | - | - | |
| KI | Kiribati | - | - | - | - | |
| MH | Marshall Islands | - | - | - | - | |
| FM | Micronesia | - | - | - | - | |
| NR | Nauru | - | - | - | - | |
| NC | New Caledonia | - | - | - | - | |
| MP | Northern Mariana Islands | - | - | - | - | |
| PW | Palau | - | - | - | - | |
| PG | Papua New Guinea | - | - | - | - | |
| PN | Pitcairn | - | - | - | - | |
| WS | Samoa | - | - | - | - | |
| SB | Solomon Islands | - | - | - | - | |
| GS | South Georgia and South Sandwich Islands | = | - | - | - | |
| TO | Tonga | - | - | - | - | |
| TV | Tuvalu | - | - | - | - | |
| UM | United States Minor Outlying Islands | - | - | - | - | |
| VU | Vanuatu | - | - | - | - | |
| WF | Wallis and Futuna | - | - | - | - | |
| cot | UNTRIES AND TERRITORIES N/S | 655 | 0,91 | 2.831 | 5,08 | |
| QW | Countries and territories not specified | 655 | 0,91 | 2.831 | 5,08 | |
| STO | PRES AND PROVISIONS | - | - | 6.735 | 12,09 | |
| QS | Stores and provisions | - | - | 6.735 | 12,09 | |
| HIG | EH SEAS | - | - | 4.594 | 8,25 | |
| QP | High Seas | - | - | 4.594 | 8,25 | |
| | | | | | | |

Table 2: Extra-EU trade classified by H.S Commodity Section, January 2016

| | H.S. Section | Imports | Exports | | | |
|------|--|----------|----------|--|--|--|
| | | (c.i.f.) | (f.o.b.) | | | |
| | TOTAL | 72.271 | 55.699 | | | |
| | Live animals; animal products | 1.774 | 5.110 | | | |
| [| Vegetable products | 5.204 | 1.049 | | | |
| I | Animal or vegetable fats and oils and their cleavage products;prepared edible fats; animal or vegetable waxes | 66 | 90 | | | |
| V | Prepared foodstuffs; beverages, spirits and vinegar; tobacco and manufactured tobacco substitutes | 4.640 | 3.743 | | | |
| | Mineral products | 11.746 | 25.016 | | | |
| I | Products of the chemical or allied industries | 10.687 | 9.469 | | | |
| П | Plastics and articles thereof; rubber and articles thereof | 6.275 | 516 | | | |
| Ш | Raw hides and skins, leather, furskins and articles thereof; saddlery and harness; travel goods; handbags and similar containers; articles of animal gut (other than silk-worm gut) | 173 | 61 | | | |
| X | Wood and articles of wood; wood charcoal; cork and articles of cork; manufactures of straw, of esparto or of other plaiting materials; basketware and wickerwork | 887 | 273 | | | |
| | Pulp of wood or of other fibrous cellulosic material; recovered (waste and scrap) paper or paperboard; paper and paperboard and articles thereof | 2.157 | 411 | | | |
| I | Textiles and textile articles | 1.504 | 164 | | | |
| Ш | Footwear, headgear, umbrellas, sun umbrellas, walking sticks, seat sticks, whips, riding crops and parts thereof; prepared feathers and articles made therewith; artificial flowers; articles of human hair | 254 | 67 | | | |
| III | Articles of stone, plaster, cement, asbestos, mica or similar materials; ceramic products; glass and glassware | 1.294 | 193 | | | |
| ΊV | Natural or cultured pearls, precious or semi- precious stones, precious metals, metals clad with precious metal, and articles thereof; imitation jewellery;coins | 298 | 111 | | | |
| V | Base metal and articles of base metal | 4.404 | 1.701 | | | |
| (VI | Machinery and mechanical appliances; electrical equipment; parts thereof; sound recorders and reproducers, television image and sound recorders and reproducters, and parts and accessories of such articles | 10.001 | 4.208 | | | |
| VII | Vehicles, aircraft, vessels and associated transport equipment | 6.825 | 520 | | | |
| VIII | Optical, photographic, cinematographic, measuring, checking, precision, medical or surgical instruments and apparatus; clocks and watches; musical instruments; parts and accessories thereof | 915 | 1.110 | | | |
| IX | Arms and ammunition; parts and accessories thereof | 9 | 135 | | | |
| X | Miscellaneous manufactured articles | 2.458 | 1.001 | | | |
| XI | Works of art, collectors' pieces and antiques | 47 | 319 | | | |
| NCLA | ASSIFIED | 652 | 432 | | | |

Note: The Special trade system is applied.



| Partner | | | | | | | | | | | | | | | |
|-----------|-------|--------|--------|-------|--------|--------|-----|---------|-------|--------|--------|---------|-------|-------|-------|
| Period | AT | BE | BG | CZ | DE | DK | EE | ES | FI | FR | GB | GR | HR | HU | IE |
| | | | | | | | A | RRIVALS | | | | | | | |
| 015 | | | | | | | | | | | | | | | |
| January | 2.779 | 6.613 | 34.587 | 1.697 | 28.063 | 1.795 | 201 | 15.412 | 938 | 21.236 | 31.474 | 92.817 | 78 | 958 | 513 |
| February | 3.221 | 9.969 | 4.721 | 1.776 | 28.118 | 1.925 | 31 | 13.121 | 968 | 20.987 | 24.179 | 92.003 | 1.344 | 1.067 | 644 |
| March | 3.298 | 9.005 | 19.342 | 1.695 | 26.125 | 2.043 | 226 | 20.254 | 979 | 11.622 | 24.427 | 117.687 | 18 | 511 | 1.025 |
| April | 3.286 | 8.506 | 3.573 | 2.220 | 28.774 | 2.896 | 176 | 12.024 | 1.022 | 13.210 | 86.324 | 102.005 | 49 | 2.072 | 1.269 |
| May | 2.281 | 21.020 | 4.159 | 1.063 | 32.669 | 1.882 | 15 | 16.026 | 1.157 | 9.950 | 28.377 | 101.250 | 2.320 | 1.461 | 1.055 |
| June | 2.888 | 11.288 | 2.608 | 1.846 | 31.343 | 2.168 | 140 | 15.401 | 873 | 24.459 | 49.529 | 109.072 | 1.459 | 1.344 | 1.392 |
| July | 3.815 | 12.837 | 3.448 | 998 | 34.427 | 13.455 | 92 | 17.195 | 1.176 | 15.182 | 32.779 | 127.225 | 1.021 | 1.658 | 1.255 |
| August | 3.520 | 9.920 | 2.556 | 1.584 | 31.339 | 2.106 | 61 | 14.325 | 980 | 18.684 | 30.312 | 104.134 | 7 | 1.189 | 1.763 |
| September | 2.857 | 9.429 | 3.751 | 1.489 | 30.977 | 10.232 | 15 | 17.851 | 1.000 | 8.559 | 36.269 | 121.538 | 956 | 1.447 | 969 |
| October | 2.526 | 9.856 | 3.436 | 1.566 | 36.236 | 1.885 | 190 | 14.656 | 1.171 | 22.642 | 35.186 | 112.058 | 1.433 | 844 | 1.158 |
| November | 3.537 | 18.908 | 2.950 | 1.892 | 31.562 | 2.242 | 134 | 18.687 | 1.209 | 12.125 | 29.333 | 101.140 | 12 | 1.543 | 1.089 |
| December | 2.866 | 19.323 | 3.496 | 3.407 | 37.230 | 1.897 | 346 | 17.572 | 1.155 | 9.731 | 43.272 | 114.114 | 41 | 2.334 | 1.193 |
| 016 | | | | | | | | | | | | | | | |
| January | 1.650 | 18.308 | 2.826 | 1.809 | 28.612 | 1.140 | 742 | 16.249 | 902 | 16.736 | 26.526 | 82.281 | 49 | 1.323 | 812 |

¹ Care should be taken when comparing data for May 2004 onwards with pre-May 2004 data due to methodological changes resulting from the accession of Cyprus to the EU.

Table 1: Summary of trade with EU Countries, by month, 2015 - 2016 ¹- continued

€000's

| | | | | | | | Partner | | | | | | | |
|-----------|--------|-----|-----|-----|-------|--------|----------|-------|--------|-------|-------|-------|-----|---------|
| Period | IT | LT | LU | LV | MT | NL | PL | PT | RO | SE | SI | SK | QV | TOTAL |
| | | | | | | | ARRIVALS | | | | | | | |
| 015 | | | | | | | | | | | | | | |
| January | 23.558 | 200 | 43 | 375 | 207 | 13.372 | 1.985 | 725 | 3.863 | 1.205 | 143 | 661 | 9 | 285.509 |
| February | 26.332 | 338 | 115 | 222 | 3.167 | 13.057 | 1.697 | 924 | 4.022 | 1.018 | 837 | 654 | - | 256.459 |
| March | 40.383 | 349 | 225 | 275 | 451 | 15.801 | 2.250 | 1.153 | 4.767 | 1.768 | 870 | 352 | - | 306.901 |
| April | 47.028 | 142 | 187 | 290 | 5.772 | 14.042 | 1.839 | 1.369 | 3.805 | 2.118 | 636 | 1.130 | - | 345.762 |
| May | 28.808 | 433 | 118 | 560 | 355 | 15.826 | 2.428 | 1.421 | 2.781 | 2.298 | 698 | 880 | - | 281.293 |
| June | 29.445 | 326 | 231 | 167 | 175 | 27.718 | 2.560 | 701 | 19.858 | 4.455 | 1.528 | 810 | 19 | 343.802 |
| July | 45.069 | 207 | 160 | 407 | 368 | 20.404 | 3.117 | 1.285 | 4.826 | 1.941 | 891 | 1.258 | 64 | 346.559 |
| August | 35.777 | 607 | 395 | 164 | 128 | 15.771 | 2.664 | 1.127 | 3.740 | 1.279 | 437 | 378 | 104 | 285.053 |
| September | 25.211 | 404 | 493 | 273 | 102 | 15.429 | 2.191 | 1.192 | 3.873 | 1.874 | 817 | 1.412 | 62 | 300.672 |
| October | 35.696 | 524 | 78 | 364 | 172 | 19.297 | 3.366 | 2.207 | 3.573 | 2.117 | 626 | 1.882 | 77 | 314.822 |
| November | 35.390 | 476 | 234 | 563 | 716 | 17.737 | 2.455 | 1.893 | 2.707 | 2.856 | 331 | 482 | 226 | 292.426 |
| December | 32.548 | 553 | 153 | 255 | 369 | 15.988 | 2.667 | 818 | 18.258 | 2.430 | 958 | 1.108 | 106 | 334.187 |
| 016 | | | | | | | | | | | | | | |
| January | 22.948 | 430 | 150 | 382 | 133 | 13.905 | 2.498 | 1.215 | 2.444 | 1.126 | 172 | 748 | 330 | 246.446 |

¹ Care should be taken when comparing data for May 2004 onwards with pre-May 2004 data due to methodological changes resulting from the accession of Cyprus to the EU.

Table 1: Summary of trade with EU Countries, by month, 2015 - 2016 - continued

€000's

| | | | | | | | | Partner | | | | | | | |
|-----------|-------|-------|-------|-------|-------|-------|-----|----------|-----|-------|--------|--------|-----|-----|---------|
| Period | AT | BE | BG | CZ | DE | DK | EE | ES | FI | FR | GB | GR | HR | HU | IE |
| | | | | | | | DIS | SPATCHES | 5 | | | | | | |
| 2015 | | | | | | | | | | | | | | | |
| January | 911 | 332 | 623 | 551 | 2.687 | 83 | 217 | 246 | 447 | 1.059 | 7.936 | 14.767 | 220 | 105 | 158.674 |
| February | 1.084 | 943 | 789 | 1.903 | 1.962 | 692 | 310 | 234 | 106 | 585 | 7.484 | 13.453 | 268 | 58 | 174 |
| March | 1.474 | 1.337 | 248 | 1.686 | 3.032 | 748 | 22 | 396 | 496 | 696 | 8.203 | 20.808 | 272 | 44 | 272 |
| April | 1.026 | 1.465 | 972 | 1.209 | 3.857 | 1.273 | 198 | 309 | 316 | 1.031 | 12.044 | 10.788 | 300 | 36 | 89 |
| May | 1.133 | 1.392 | 466 | 1.173 | 3.788 | 807 | 488 | 571 | 585 | 1.297 | 9.803 | 19.744 | 192 | 10 | 506 |
| June | 840 | 766 | 833 | 898 | 3.514 | 536 | 104 | 798 | 126 | 837 | 9.969 | 16.536 | 56 | 19 | 687 |
| July | 1.939 | 572 | 998 | 1.921 | 2.689 | 576 | 105 | 853 | 432 | 1.874 | 10.767 | 16.070 | 167 | 14 | 295 |
| August | 882 | 299 | 2.886 | 696 | 1.093 | 310 | 333 | 470 | 311 | 946 | 7.140 | 10.010 | 16 | 47 | 209 |
| September | 334 | 296 | 784 | 2.415 | 1.750 | 562 | 169 | 635 | 450 | 1.246 | 12.350 | 13.928 | 80 | 23 | 165 |
| October | 579 | 553 | 772 | 2.075 | 1.495 | 426 | 309 | 326 | 28 | 1.443 | 10.056 | 14.196 | 115 | 51 | 165 |
| November | 756 | 408 | 435 | 4.156 | 1.627 | 318 | 173 | 1.040 | 151 | 1.230 | 11.221 | 16.318 | 142 | 130 | 271 |
| December | 299 | 305 | 564 | 1.726 | 2.727 | 120 | 169 | 547 | 123 | 1.358 | 13.302 | 19.127 | 251 | 39 | 81 |
| 2016 | | | | | | | | | | | | | | | |
| January | 1.211 | 351 | 815 | 3.342 | 2.577 | 483 | 248 | 302 | 117 | 1.194 | 9.413 | 18.544 | 229 | 32 | 156 |

¹ Care should be taken when comparing data for May 2004 onwards with pre-May 2004 data due to methodological changes resulting from the accession of Cyprus to the EU.

| | | Partner | | | | | | | | | | | | | | |
|--------|-----------|---------|-----|----|-----|-------|-------|-------|-------|-------|-------|--------|-------|--------|-------|---------|
| Period | | IT | LT | LU | LV | MT | NL | PL | PT | RO | SE | SI | SK | QR | QV | TOTAL |
| | | | | | | | | DISPA | TCHES | | | | | | | |
| 2015 | | | | | | | | | | | | | | | | |
| | January | 2.108 | 493 | 13 | 3 | 307 | 2.052 | 147 | 82 | 899 | 1.545 | 11.655 | 2.434 | 4.479 | 284 | 215.358 |
| | February | 3.193 | 674 | - | 420 | 303 | 1.358 | 286 | 69 | 862 | 1.776 | 11.672 | 2.954 | 3.529 | 267 | 57.407 |
| | March | 2.781 | 692 | - | 400 | 434 | 1.355 | 611 | 49 | 1.936 | 1.543 | 91 | 3.540 | 6.054 | 772 | 59.993 |
| | April | 2.168 | 479 | 1 | 352 | 315 | 1.184 | 877 | 68 | 1.677 | 2.954 | 34 | 3.068 | 12.199 | 1.026 | 61.316 |
| | May | 1.135 | 316 | - | 149 | 447 | 2.851 | 506 | 62 | 1.033 | 2.647 | 19 | 3.328 | 15.533 | 2.608 | 72.587 |
| | June | 17.966 | 179 | - | 250 | 801 | 1.343 | 293 | 62 | 1.241 | 2.404 | 17 | 4.091 | 14.897 | 395 | 80.461 |
| | July | 1.697 | 677 | 16 | 1 | 560 | 2.446 | 494 | 59 | 828 | 1.656 | 13 | 5.017 | 14.980 | 237 | 67.950 |
| | August | 1.523 | 580 | - | 373 | 2.196 | 736 | 1.502 | 89 | 791 | 798 | 5 | 1.652 | 14.958 | 312 | 51.162 |
| | September | 1.001 | 297 | - | 153 | 686 | 1.825 | 2.244 | 16 | 1.413 | 1.297 | 15 | 1.053 | 12.840 | 546 | 58.574 |
| | October | 1.202 | 492 | - | 199 | 579 | 1.552 | 907 | 141 | 637 | 1.092 | 20 | 2.924 | 10.631 | 426 | 53.392 |
| | November | 1.764 | 206 | - | 137 | 600 | 1.624 | 1.736 | 72 | 2.016 | 1.265 | 24 | 3.627 | 6.379 | 378 | 58.208 |
| | December | 1.982 | 634 | - | 191 | 427 | 1.252 | 2.565 | 198 | 775 | 1.566 | 67 | 4.830 | 4.111 | 407 | 59.741 |
| 2016 | | | | | | | | | | | | | | | | |
| | January | 993 | 463 | - | 373 | 498 | 978 | 931 | 9 | 1.440 | 1.144 | 395 | 4.390 | 4.091 | 611 | 55.329 |

¹ Care should be taken when comparing data for May 2004 onwards with pre-May 2004 data due to methodological changes resulting from the accession of Cyprus to the EU. Notes:

^{1.} QV denotes countries and territories not specified in the framework of intra-Community trade, while QR denotes stores and provisions within the framework of intra-Community trade.

^{2.} Data on countries and territores not specified and stores and provisions prior May 2004 were not recorded separately for the trade with EU countries. The information is included in Part


^{3.} Because of rounding there may be slight discrepancies between the totals shown and the sum of constituent items.

Table 2: Intra-EU trade by country, January 2016

| Coun | ntry | | ivals i.f.) | Dispa (f.o | atches |
|--------|--|---------|----------------|---------------|--------|
| | | €000's | % | €000's | % |
| TOTAL | | 246.446 | 100,00 | 55.329 | 100,00 |
| EUROPE | AN UNION | 246.116 | 99,87 | 50.626 | 91,50 |
| AT A | ustria | 1.650 | 0,67 | 1.211 | 2,19 |
| BE Be | elgium | 18.308 | 7,43 | 351 | 0,63 |
| 3G Bu | ulgaria | 2.826 | 1,15 | 815 | 1,47 |
| łR Cı | roatia | 49 | 0,02 | 229 | 0,41 |
| CY Cy | yprus | - | - | - | - |
| CZ Cz | zech Republic | 1.809 | 0,73 | 3.342 | 6,04 |
| OK De | enmark | 1.140 | 0,46 | 483 | 0,87 |
| EE Es | stonia | 742 | 0,30 | 248 | 0,45 |
| I Fi | nland | 902 | 0,37 | 117 | 0,21 |
| R Fr | ance | 16.736 | 6,79 | 1.194 | 2,16 |
| DE G | ermany | 28.612 | 11,61 | 2.577 | 4,66 |
| GR G1 | reece | 82.281 | 33,39 | 18.544 | 33,52 |
| IU Hı | ungary | 1.323 | 0,54 | 32 | 0,06 |
| E Ire | eland | 812 | 0,33 | 156 | 0,28 |
| Γ Ita | aly | 22.948 | 9,31 | 993 | 1,79 |
| .V La | ntvia | 382 | 0,15 | 373 | 0,67 |
| T Li | thuania | 430 | 0,17 | 463 | 0,84 |
| U Lı | uxembourg | 150 | 0,06 | - | - |
| ит м | alta | 133 | 0,05 | 498 | 0,90 |
| IL N | etherlands | 13.905 | 5,64 | 978 | 1,77 |
| L Po | pland | 2.498 | 1,01 | 931 | 1,68 |
| T Po | ortugal | 1.215 | 0,49 | 9 | 0,02 |
| O Ro | omania | 2.444 | 0,99 | 1.440 | 2,60 |
| K SI | ovakia | 748 | 0,30 | 4.390 | 7,93 |
| I SI | ovenia | 172 | 0,07 | 395 | 0,71 |
| ES Sp | oain | 16.249 | 6,59 | 302 | 0,55 |
| E Sv | weden | 1.126 | 0,46 | 1.144 | 2,07 |
| B Uı | nited Kingdom | 26.526 | 10,76 | 9.413 | 17,01 |
| COUNTR | RIES AND TERRITORIES N/S | 330 | 0,13 | 611 | 1,10 |
| QV Co | ountries and territories not specified | 330 | 0,13 | 611 | 1,10 |
| TORES | AND PROVISIONS | - | - | 4.091 | 7,39 |
| QR St | ores and provisions | - | - | 4.091 | 7,39 |

Note: Dispatches to EU countries include also goods which were initially imported from third countries and placed under customs warehouses.

| | H.S. Section | Arrivals (c.i.f.) | Dispatches (f.o.b.) |
|-------|--|----------------------|---------------------|
| | TOTAL | 246.446 | 55.329 |
| I | Live animals; animal products | 8.323 | 7.381 |
| II | Vegetable products | 7.584 | 3.914 |
| ш | Animal or vegetable fats and oils and their cleavage products; prepared edible fats; animal or vegetable waxes | 1.160 | 188 |
| IV | Prepared foodstuffs; beverages, spirits and vinegar; tobacco and manufactured tobacco substitutes | 31.751 | 1.398 |
| V | Mineral products | 44.886 | 4.241 |
| VI | Products of the chemical or allied industries | 35.157 | 16.705 |
| VII | Plastics and articles thereof; rubber and articles thereof | 6.862 | 738 |
| VIII | Raw hides and skins, leather, furskins and articles thereof; saddlery and harness; travel goods; handbags and similar containers; articles of animal gut (other than silk-worm gut) | 1.444 | 211 |
| IX | Wood and articles of wood; wood charcoal; cork and articles of cork; manufactures of straw, of esparto or of other plaiting materials; basketware and wickerwork | 2.595 | 92 |
| X | Pulp of wood or of other fibrous cellulosic material; recovered (waste and scrap) paper or paperboard; paper and paperboard and articles thereof | 4.834 | 55 |
| XI | Textiles and textile articles | 17.444 | 326 |
| XII | Footwear, headgear, umbrellas, sun umbrellas, walking sticks, seat sticks, whips, riding crops and parts thereof; prepared feathers and articles made therewith; artificial flowers; articles of human hair | 2.827 | 10 |
| XIII | Articles of stone, plaster, cement, asbestos, mica or similar materials; ceramic products; glass and glassware | 3.935 | 21 |
| XIV | Natural or cultured pearls, precious or semi- precious stones, precious metals, metals clad with precious metal, and articles thereof; imitation jewellery;coins | 692 | 390 |
| XV | Base metal and articles of base metal | 8.175 | 1.510 |
| XVI | Machinery and mechanical appliances; electrical equipment; parts thereof; sound recorders and reproducers, television image and sound recorders and reproducters, and parts and accessories of such articles | 30.053 | 12.592 |
| XVII | Vehicles, aircraft, vessels and associated transport equipment | 23.021 | 3.000 |
| XVIII | Optical, photographic, cinematographic, measuring, checking, precision, medical or surgical instruments and apparatus; clocks and watches; musical instruments; parts and accessories thereof | 7.262 | 705 |
| XIX | Arms and ammunition; parts and accessories thereof | 109 | 262 |
| XX | Miscellaneous manufactured articles | 7.981 | 779 |
| XXI | Works of art, collectors' pieces and antiques | 9 | - |
| UNCL | ASSIFIED | 342 | 812 |
| | | | |



DEFINITIONS OF TERMS USED

Arrivals

"Arrivals" are analogous to imports.

Arrivals include:

- a) goods in free circulation which enter the statistical territory of Cyprus;
- b) goods which have been placed under the CUSTOMS procedure for inward processing or processing under CUSTOMS control (for processing, transformation) in another Member State and which enter the statistical territory of Cyprus.
- c) Some goods movements are included in statistics based on specific conditions e.g. aircrafts and ships whose ownership has been transferred from a person established in another Member State to a person established in the Cyprus are included in the statistics of arrivals of Cyprus.

Dispatches

"Dispatches" are analogous to exports.

Dispatches include:

- a) goods in free circulation which leave the statistical territory of Cyprus bound for another Member State;
- b) goods which have been placed under the CUSTOMS procedure for inward processing or processing under CUSTOMS control (for processing, transformation) in Cyprus and which are destined for another Member State.
- c) Some goods movements are included in statistics based on specific conditions. In particular, aircraft and ships whose ownership has been transferred from a person established in the Cyprus to a person established in another Member State are included in the statistics on dispatches of Cyprus.

Imports

Imports under special trade system include:

- a) Goods, which enter the statistical territory of Cyprus from a non-member country and are:
 - Placed under the CUSTOMS procedure for release into free circulation (goods intended to be consumed in Cyprus or dispatched to another Member State), either immediately or after a period in a CUSTOMS warehouse or
 - Placed under the CUSTOMS procedure for inward processing or processing under CUSTOMS control (usually goods destined to be processed, transformed for subsequent re-export) either immediately or after a period in a CUSTOMS warehouse.
- b) Some movements of goods are included in statistics based on specific conditions e.g aircrafts and ships whose ownership has been transferred from a person established in a non-member country to a person established in Cyprus are included in import statistics of Cyprus.

Exports

Exports under special trade system include:

- a) goods that leave the statistical territory of Cyprus bound for a non-member country, having gone through:
 - The CUSTOMS export procedure (final export, export following inward processing, etc.); or
 - The CUSTOMS outwardprocessing procedure (usually goods destined to be processed, transformed for subsequent re-import).

The Harmonized Commodity Description and Coding System (HS)

The Harmonised System is a legal instrument adopted by the Customs Co-operation Council (now the World Customs Organisation) in June 1983 and the International Convention on the Harmonised System (H.S. Convention) entered into force on the 1st January 1988

According to the H.S. Convention, the HS "means the Nomenclature comprising the headings and the subheadings and their related numerical codes, the Section, Chapter and Subheadings notes and the General Rules for the interpretation of the Harmonised System". The H.S. is designed as a "multipurpose nomenclature", to be used for transportable goods. Both H.S. and C.N. are therefore concerned heavily with the nature or material of the product.

The shape of the H.S. and the C.N. classifications is illustrated in the following table:

| Nomenclature | <u>Levels</u> of <u>breakdown</u> | Code | Number |
|--------------|-----------------------------------|-----------------|--------|
| H.S. | Section | One digit | 21 |
| | Chapter | Two digits | 99 |
| | Heading | Four digits | 1229 |
| | Sub-heading | Six digits | 5214 |
| C.N. | Sub-heading | Eight digits | 9414 |

Country classification

The classification of countries is the country nomenclature (Geonomenclature) as set annually in the Official Journal of the European Communities. The full list of countries is given in an essentially geographical order in Table 4, Part A, Total trade statistics.

Partner country

For exports and dispatches, the trading partner is the country (or Member State) of final destination of the goods. The last country to which the goods are specifically directed on their outward movement from the State is regarded as their final destination. This is not necessarily the country in which the good will be unshipped or that in which they will be finally consumed.

For imports (extra-EU trade), the trading partner is the country of origin. In general, goods obtained entirely from a given country originate in that country. A product, in the production of which two or more countries were concerned, is considered as originating in the country in which the last transformation or substantial processing took place. Packing repacking, sorting and blending are not regarded as manufacturing processes.

For arrivals (intra-EU trade), the trading partner is the Member State of consignment of the goods.

Trade systems

There are broadly two approaches, closely linked with customs procedures, used for the measurement of international trade in goods: the general trade system and the special trade system.

General trade system

The general trade system is the wider concept and under it the recorded aggregates include all goods entering or leaving the economic territory of Cyprus with the exception of simple transit trade. In particular all goods which are received into customs warehouses are recorded as imports at that stage whether or not they subsequently go into free circulation in Cyprus. Similarly, outgoing goods from customs warehouses are included in the general trade aggregates at the time they leave Cyprus.

Special trade system

The special trade system is a narrower concept. Goods from a foreign country which are received into customs warehouse are not recorded in the special trade aggregates unless they subsequently go into free circulation in Cyprus (or are placed under the customs procedures for inward processing). Similarly, outgoing goods from customs warehouses are not recorded as exports.

Stores and provisions

Stores and provisions denote ships' and aircraft's stores and supplies.

- ships and aircraft's stores' means the various products for consumption by the crew and passengers of vessels or aircraft;
- ships and aircraft's supplies' means the products for the operation of the engines, machines and other equipment on vessels or aircraft, such as fuel, oil and lubricants.

Domestic and foreign goods

Domestic goods are goods originating in the economic territory of Cyprus; if they have been wholly obtained in it or were substantially transformed by processing in it, so that the processing confers domestic origin. Goods originally imported and having undergone only repair or minor operations which leave them essentially unchanged are not defined as domestic. Minor operations include blending, packaging, bottling, cleaning, sorting, husking and selling.

Foreign goods are goods originating in the rest of the world, i.e not included in the economic territory of Cyprus and compensating goods obtained under the outward processing procedure when such processing confers foreign origin.

Sources of additional information

Details at the level of H.S. and C.N. are available on a free basis on the web site: http://www.mof.gov.cy/cystat

Enquiries are welcome. More details on intra-EU and extra-EU statistics can also be obtained by phone, fax, post or personal visit to:

Statistical Service of Cyprus Michalaki Karaoli str., 1444 Nicosia, Cyprus

Phone No.: (+357) 22605122 Fax No.: (+357) 22661313

E-mail: enquiries@cystat.mof.gov.cy

European Statistical Data

- European statistical data are available on the website of Eurostat (http://epp.eurostat.ec.europa.eu) free of charge to all users. Amongst other, the website offers access to statistical data contained in Eurostat's databases as well as to the publications of Eurostat in electronic format (pdf).
- Eurostat set up with all Member States a network of support centers. Their mission is to provide help and guidance to Internet users of European statistical data, thus to all users of Eurostat's website.
- The Statistical Service of Cyprus (CYSTAT) has set up the Centre of European Statistical Data Support (ESDS) which provides support for the following:
 - Information on availability of data/ publications
 - Verification of data
 - Methodological information
 - Technical support
- Users may contact the ESDS Centre via:
 - CYSTAT's website (http://www.mof.gov.cy/cystat) under the section Services / ESDS where they can fill out the predefined form
 - Email: eustatistics@cystat.mof.gov.cy
 - Telephone: +357-22605151
 - Fax: +357-22661313
- The service is available daily during the working hours of the Cyprus civil service.